

EN: This Datasheet is presented by the manufacturer.

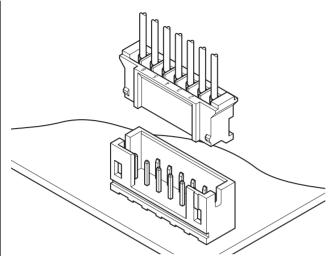
Please visit our website for pricing and availability at <u>www.hestore.hu</u>.







2.0mm pitch/Disconnectable Crimp style connectors



This is a thin, low-profile 2.0mm pitch connector 8.0mm in height after mounting and 4.5mm in width. It is designed to meet the demand for high-density connection of internal wires to printed circuit boards. It is compact, highly reliable and low in cost.

- Reliable contact
- Fully shrouded header
- Printed circuit board retention mechanism
- Surface mount model (SMT)

Specifications —

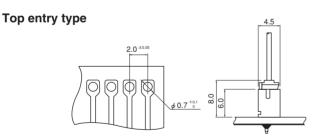
- Current rating: 2A AC, DC (AWG #24)
- 100V AC, DC • Voltage rating:
- Temperature range: -25°C to +85°C (including temperature rise in applying
 - electrical current)
- Contact resistance: Initial value/10m Ω max. After environmental testing/20m Ω max.
- Insulation resistance: 1,000M Ω min.
- Withstanding voltage: 800V AC/minute
- Applicable wire: AWG #32 to #24
- Applicable PC board thickness: 0.8 to 1.6mm
- * Compliant with RoHS.
- Refer to "General Instruction and Notice when using Terminals and Connectors" at the end of this catalog.
- * Contact JST for details.

Standards -

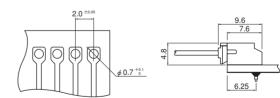
- Recognized E60389
- Certified LR20812
- A R75087

PC board layout and Assembly layout

(Through-hole type (viewed from soldering side) >



Side entry type

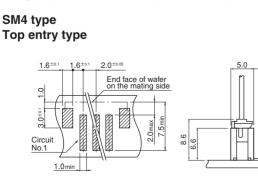


Note: 1. Tolerances are non-cumulative: ±0.05mm for all centers.

2. Hole dimensions differ according to the kind of PC board and piercing method. If PC boards made of hard material are used, the hole dimensions should be larger. The dimensions above should serve as a guideline. Contact JST for details.

(2.0)

(SMT type (viewed from component side))



Note: 1. Tolerances are non-cumulative: ±0.05mm for all centers. 2. The dimensions above should serve as a guideline. Contact JST for details.

JST 21

Side entry type

1.5^{±0} 1.6

1.0r

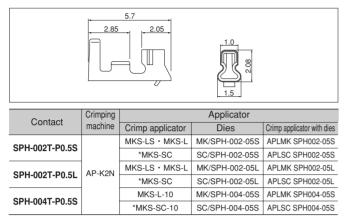
2.0^{±0.05}

End face of wafer on the mating side

Circuit No.1

PH CONNECTOR

Contact



Model No.		Q'ty /				
Model No.	mm ²	AWG #	Insulation O.D. (mm)	reel		
SPH-002T-P0.5S	0.05 ~ 0.22	30~24	0.9~1.5	0.000		
SPH-002T-P0.5L	0.08 ~ 0.22	28~24	0.8~1.5	8,000		
SPH-004T-P0.5S	0.032~0.08	32~28	0.5~0.9	10,000		
Material and Finish						

Phosphor bronze, tin-plated (reflow treatment)

RoHS compliance

Circuits

1. Contact JST for gold-plated products.

Model No.

 SPH-002T-P0.5L is low-insertion force type contact, for easier insertion/ withdrawal, which would be less resistant to the vibration. The crimp height is different from the standard.

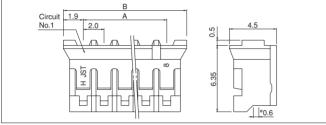
Dimensions (mm)

Q'ty /

3. Contact JST for details.

Note: *Strip-crimp applicator

Housing



<For reference> As the color identification, the following alphabet shall be put in the underlined part.

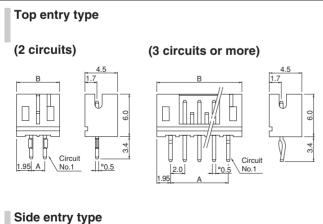
For availability, delivery and minimum order quantity, contact JST.

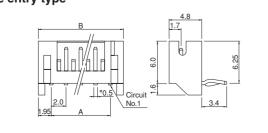
ex. PHR-2-<u>oo</u>

(blank)...natural (white)

BK...black R...red TR...tomato red BL...blue Y...yellow L...lemon yellow M...green D...orange N...brown P...purple PK...pink H...gray LE...light blue FY...vivid yellow DPK...dark pink

Through-hole type shrouded header





2	PHR-2	2.0	5.8	1,000
3	PHR-3	4.0	7.8	1,000
4	PHR-4	6.0	9.8	1,000
5	PHR-5	8.0	11.8	1,000
6	PHR-6	10.0	13.8	1,000
7	PHR-7	12.0	15.8	1,000
8	PHR-8	14.0	17.8	1,000
9	PHR-9	16.0	19.8	1,000
10	PHR-10	18.0	21.8	1,000
11	PHR-11	20.0	23.8	1,000
12	PHR-12	22.0	25.8	1,000
13	PHR-13	24.0	27.8	1,000
14	PHR-14	26.0	29.8	1,000
15	PHR-15	28.0	31.8	1,000
16	PHR-16	30.0	33.8	1,000
		Material		
	PA 66	, UL94V-0, natural (wh	ite)	

RoHS compliance

0	Mode	Dimensions (mm)		Q'ty / box		
Circuits	Top entry type	Side entry type	A	В	Top entry type	Side entry type
2	B2B-PH-K-S	S2B-PH-K-S	2.0	5.9	1,000	1,000
3	B3B-PH-K-S	S3B-PH-K-S	4.0	7.9	1,000	1,000
4	B4B-PH-K-S	S4B-PH-K-S	6.0	9.9	1,000	500
5	B5B-PH-K-S	S5B-PH-K-S	8.0	11.9	1,000	500
6	B6B-PH-K-S	S6B-PH-K-S	10.0	13.9	1,000	500
7	B7B-PH-K-S	S7B-PH-K-S	12.0	15.9	500	500
8	B8B-PH-K-S	S8B-PH-K-S	14.0	17.9	500	250
9	B9B-PH-K-S	S9B-PH-K-S	16.0	19.9	500	250
10	B10B-PH-K-S	S10B-PH-K-S	18.0	21.9	500	250
11	B11B-PH-K-S	S11B-PH-K-S	20.0	23.9	500	250
12	B12B-PH-K-S	S12B-PH-K-S	22.0	25.9	400	250
13	B13B-PH-K-S	S13B-PH-K-S	24.0	27.9	250	250
14	B14B-PH-K-S	S14B-PH-K-S	26.0	29.9	250	250
15	B15B-PH-K-S	S15B-PH-K-S	28.0	31.9	250	200
16	B16B-PH-K-S	S16B-PH-K-S	30.0	33.9	250	200

Material and Finish Post: Brass, copper-undercoated, tin-plated (reflow treatment) Wafer: PA 66, UL94V-0, natural (white)

RoHS compliance This product displays (LF)(SN) on a label. <For reference> As the color identification,

the following alphabet shall be put in the underlined part. For availability, delivery and minimum order quantity, contact JST.

ex. B2B-PH-K-oo

S...natural (white)

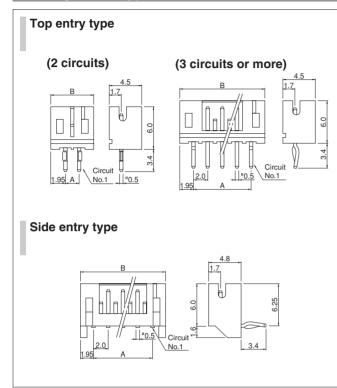
K...black R...red TR...tomato red

E...blue Y...yellow L...lemon yellow M...green

O...orange N...brown P...purple PK...pink H...gray LE...light blue FY...vivid yellow (blank)...ivory

PH CONNECTOR

Through-hole type shrouded header (Low insertion force type)



Circuito	Model No.		Dimensions (mm)		Q'ty / box		
Circuits	Top entry type	Side entry type	А	В	Top entry type	Side entry type	
2	B2B-PH-KL	S2B-PH-KL	2.0	5.9	1,000	1,000	
3	B3B-PH-KL	S3B-PH-KL	4.0	7.9	1,000	1,000	
4	B4B-PH-KL	S4B-PH-KL	6.0	9.9	1,000	500	
5	B5B-PH-KL	S5B-PH-KL	8.0	11.9	1,000	500	
6	B6B-PH-KL	S6B-PH-KL	10.0	13.9	1,000	500	
7	B7B-PH-KL	S7B-PH-KL	12.0	15.9	500	500	
8	B8B-PH-KL	S8B-PH-KL	14.0	17.9	500	250	
9	B9B-PH-KL	S9B-PH-KL	16.0	19.9	500	250	
10	B10B-PH-KL	S10B-PH-KL	18.0	21.9	500	250	
11	B11B-PH-KL	S11B-PH-KL	20.0	23.9	500	250	
12	B12B-PH-KL	S12B-PH-KL	22.0	25.9	400	250	
13	B13B-PH-KL	S13B-PH-KL	24.0	27.9	250	250	
14	B14B-PH-KL	S14B-PH-KL	26.0	29.9	250	200	
15	B15B-PH-KL	S15B-PH-KL	28.0	31.9	250	200	
16	B16B-PH-KL	S16B-PH-KL	30.0	33.9	250	200	

Material and Finish

Post: Copper alloy, copper-undercoated, tin-plated (reflow treatment) Wafer: PA 66, UL94V-0, gray

RoHS compliance This product displays (LF)(SN) on a label. <For reference> As the color identification,

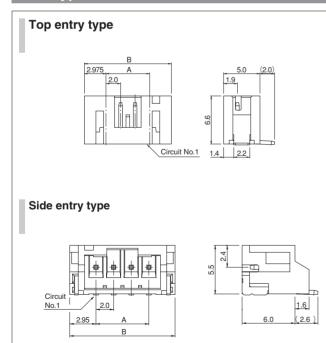
the following alphabet shall be put in the underlined part. For availability, delivery and minimum order quantity, contact JST.

ex. B2B-PH-KL-<u>oo</u>

(blank)...gray

R...red E...blue S...natural (white)

SMT type shrouded header



	Mod	Dime				
Circuits	Top entry type	Side entry type	А	В		Q'ty / reel
	Top entry type			Top entry type	Side entry type	1001
2	B2B-PH-SM4-TB	S2B-PH-SM4-TB	2.0	7.95	7.9	1,000
3	B3B-PH-SM4-TB	S3B-PH-SM4-TB	4.0	9.95	9.9	1,000
4	B4B-PH-SM4-TB	S4B-PH-SM4-TB	6.0	11.95	11.9	1,000
5	B5B-PH-SM4-TB	S5B-PH-SM4-TB	8.0	13.95	13.9	1,000
6	B6B-PH-SM4-TB	S6B-PH-SM4-TB	10.0	15.95	15.9	1,000
7	B7B-PH-SM4-TB	S7B-PH-SM4-TB	12.0	17.95	17.9	1,000
8	B8B-PH-SM4-TB	S8B-PH-SM4-TB	14.0	19.95	19.9	1,000
9	B9B-PH-SM4-TB	S9B-PH-SM4-TB	16.0	21.95	21.9	1,000
10	B10B-PH-SM4-TB	S10B-PH-SM4-TB	18.0	23.95	23.9	1,000
11	B11B-PH-SM4-TB	S11B-PH-SM4-TB	20.0	25.95	25.9	1,000
12	B12B-PH-SM4-TB	S12B-PH-SM4-TB	22.0	27.95	27.9	1,000
13	B13B-PH-SM4-TB	S13B-PH-SM4-TB	24.0	29.95	29.9	1,000
14	B14B-PH-SM4-TB	S14B-PH-SM4-TB	26.0	31.95	31.9	1,000
15	B15B-PH-SM4-TB	S15B-PH-SM4-TB	28.0	33.95	33.9	1,000
16	B16B-PH-SM4-TB	—	30.0	35.95	-	1,000

Material and Finish

Post: Copper alloy, copper-undercoated, tin-plated (reflow treatment) Wafer: PA, UL94V-0, natural (ivory) Solder tab: Brass, copper-undercoated, tin-plated (reflow treatment)

RoHS compliance This product displays (LF)(SN) on a label. Note: Contact JST for the top entry type headers with suction cap.

<For reference> As the color identification,

the following alphabet shall be put in the underlined part. For availability, delivery and minimum order quantity, contact JST.

ex. B2B-PH-SM4-oo-TB

(blank)...natural (ivory)

R...red E...blue M...green L...lemon yellow K...black DPK...dark pink