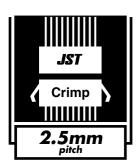



EN: This Datasheet is presented by the manufacturer.

Please visit our website for pricing and availability at www.hestore.hu.

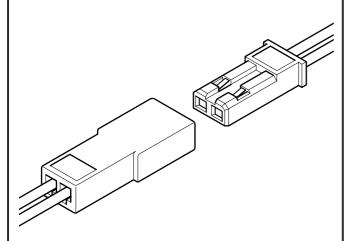


RCY CONNECTOR

Disconnectable Crimp style Wire-to-wire connectors



The RCY connector is a compact, 2.5mm pitch wire-to-wire connector for use with a variety of circuits, from signal circuits to power supply circuits, in electrical equipment which is becoming more and more compact. The employment of a free spring contact method ensures stable contact performance, and superb working efficiency of insertion and removal.



Features -

• Use of a free spring contact for superb creep characteristics

The contact section features a free spring contact construction, which effectively minimizes stress (creep) caused by repeated insertion and removal at high temperatures. Connector insertion and removal is also smooth, ensuring stable connection performance.

Compact design

The RCY connector is designed to be compact. When mated, its overall length is just 23.3mm and its thickness is 4.0mm.

Housing lock

Because a lock is provided inside the housing, external force is not applied to the lock.

Specifications -

Current rating: 3A AC, DC max.
Voltage rating: 250V AC, DC max.
Temperature range: -25°C to +85°C

(including temperature rise in applying

electrical current)

 \bullet Contact resistance: Initial value/10m Ω max.

After environmental testing/20m Ω max.

 • Insulation resistance: 500M Ω min. • Withstanding voltage: 1,500V AC/minute

 Applicable wire: AWG #28 to #22 0.08 to 0.33mm²

* Compliant with RoHS.

* Refer to "General Instruction and Notice when using Terminals and Connectors" at the end of this catalog.

* Contact JST for details.

Note: The current rating varies depending on the wire size used in each connector.

The table below lists the current rating as a function of the wire size.

Current unit: A

Circuits	Wire size (AWG)			
	#22	#24	#26	#28
2	3	2	1	0.5

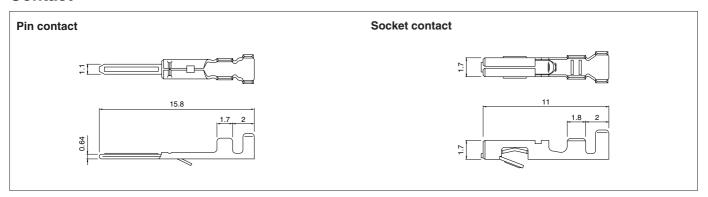
Standards -

Recognized E60389

⊕ Certified LR20812

RCY CONNECTOR

Contact-



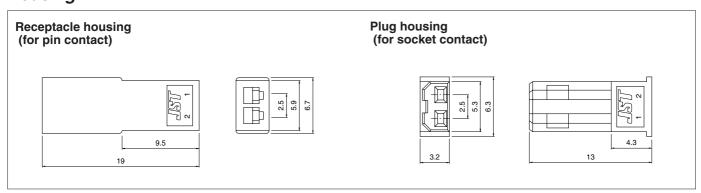
Mode	el No.	Applicable wire			Q'ty / reel	
Pin contact	Socket contact	mm²	AWG #	Insulation O.D. (mm)	Pin contact	Socket contact
SYM-001T-P0.6	SYF-001T-P0.6	0.08 to 0.33	28 to 22	1.2 to 1.8	8,500	7,500

Material and Finish

Phosphor bronze, tin-plated (reflow treatment)

RoHS compliance SYF-001T-P0.6 displays (LF)(SN) on a label. Note: Contact JST for brass products.

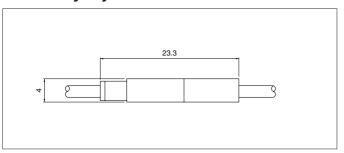
Housing -



Circuits -	Model No.		Material	Q'ty / bag
	Receptacle housing	Plug housing	iviaterial	Q ty / bag
2	SYR-02T	SYP-02T-1	PA 66, UL94V-2, red	1,000
	SYR-02TV	SYP-02TV-1	PA 66, UL94V-0, white (natural)	1,000

RoHS compliance

Assembly layout-



Crimping machine, Applicator -

	Crimping machine				
Contact		Crimp applicator	Dies	Crimp applicator with dies	
SYM-001T-P0.6	- AP-K2N	MKS-L, MSK-LS	MK/SYM-001-06	APLMK SYM001-06	
		*MKS-SC	SC/SYM-001-06	APLSC SYM001-06	
SYF-001T-P0.6		MKS-L	MK/SYF-001-06	APLMK SYF001-06	
		-	_	-	

Note: *Strip-crimp applicator