

EN: This Datasheet is presented by the manufacturer.

Please visit our website for pricing and availability at <u>www.hestore.hu</u>.



60W AC-DC Single Output Desktop

GS60 series



Features :


- Universal AC input / Full range
- 3 pole AC inlet IEC320-C14
- Protections: Short circuit / Overload / Over voltage/ Over temperature
- Fully enclosed plastic case
- Approvals: UL / CUL / TUV / BSMI / CCC / CB / FCC / CE
- Class I power (with earth pin)
- Pass LPS
- LED indicator for power on
- No load power consumption<0.3W
- Meet EISA 2007(Energy Independence and Security Act)
- 2 years warranty

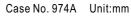


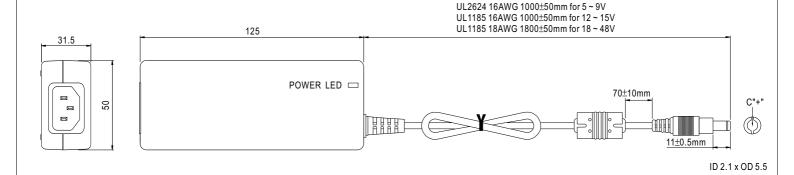
SPECIFICATION

ORDER NO.		GS60A05-P1J	GS60A07-P1J	GS60A09-P1J	GS60A12-P1J	GS60A15-P1J	GS60A18-P1J	GS60A24-P1J	GS60A48-P1J
	SAFETY MODEL NO.	GS60A05	GS60A07	GS60A09	GS60A12	GS60A15	GS60A18	GS60A24	GS60A48
OUTPUT	DC VOLTAGE Note.2		7.5V	9V	12V	15V	18V	24V	48V
	RATED CURRENT	6A	6A	6A	5A	4A	3.33A	2.5A	1.25A
	CURRENT RANGE	0~6A	0~6A	0~6A	0~5A	0~4A	0~3.33A	0~2.5A	0~1.25A
	RATED POWER (max.)	30W	45W	54W	60W	60W	60W	60W	60W
	RIPPLE & NOISE (max.) Note.3		100mVp-p	100mVp-p	100mVp-p	100mVp-p	150mVp-p	180mVp-p	240mVp-p
	VOLTAGE TOLERANCE Note.4		±5.0%	±5.0%	±3.0%	±3.0%	±3.0%	±3.0%	±2.5%
		±1.0%	±1.0%	±1.0%	±1.0%	±1.0%	±1.0%	±1.0%	±1.0%
	LOAD REGULATION Note.5	±5.0%	±5.0%	±5.0%	±3.0%	±3.0%	±3.0%	±3.0%	±2.5%
							±3.0%	13.0%	12.5%
		1000ms, 30ms / 230VAC 1000ms, 30ms / 115VAC at full load							
	HOLD UP TIME (Typ.) VOLTAGE RANGE	50ms / 230VAC 15ms / 115VAC at full load 90 ~ 264VAC 135 ~ 370VDC							
INPUT		90 ~ 264VAC 135 ~ 370VDC 47 ~ 63Hz							
		47 ~ 03HZ 81%	85.5%	87.5%	88%	00 50/	00 50/	0.0%	92%
	EFFICIENCY (Typ.)				88%	88.5%	88.5%	90%	92%
	AC CURRENT INRUSH CURRENT (max.)	1.4A / 115VAC 1A / 230VAC							
		65A/230VAC							
	LEAKAGE CURRENT(max.)	0.75mA/240VAC							
PROTECTION	OVERLOAD	105 ~ 150% rated output power Protection type : Hiccup mode, recovers automatically after fault condition is removed							
	OVER VOLTAGE		• •					05.0.00.004	50 4 04 014
		5.25 ~ 6.75V		9.45 ~ 12.15V		15.75 ~ 20.25V	18.9 ~ 24.3V	25.2 ~ 32.4V	50.4 ~ 64.8V
		Protection type : Shut down o/p voltage, re-power on to recover							
	OVER TEMPERATURE	RTH2 > 70°C							
		Protection type : Shut down o/p voltage, re-power on to recover							
ENVIRONMENT	WORKING TEMP.	-30 ~ +50°C (Refer to output load derating curve)							
		20% ~ 90% RH non-condensing							
	STORAGE TEMP., HUMIDITY	-40 ~ +85°C, 10 ~ 95% RH							
	TEMP. COEFFICIENT	±0.03% / °C (0~50°C)							
	VIBRATION	10 ~ 500Hz, 2G 10min./1cycle, period for 60min. each along X, Y, Z axes							
SAFETY & EMC (Note. 6)	SAFETY STANDARDS	UL60950-1, TUV EN60950-1, BSMI CNS14336, CCC GB4943 approved							
		I/P-O/P:3KVAC I/P-FG:1.5KVAC O/P-FG:0.5KVAC							
	ISOLATION RESISTANCE	I/P-O/P, I/P-FG, O/P-FG:100M Ohms / 500VDC / 25°C / 70% RH							
	EMI CONDUCTION & RADIATION	Compliance to EN55022 class B, FCC PART 15 / CISPR22 class B, CNS13438 class B, GB9254 class B							
		Compliance to EN61000-3-2,3, GB17625.1							
	EMS IMMUNITY	Compliance to EN61000-4-2,3,4,5,6,8,11, light industry level, criteria A							
OTHERS	MTBF	711Khrs min. MIL-HDBK-217F(25°C)							
	DIMENSION	125*50*31.5mm (L*W*H)							
CONNECTOR	PACKING PLUG	0.305Kg; 40pcs/13.02Kg/1.05CUFT Standard type P1J: 2.1 ϕ * 5.5 ϕ * 11mm, tuning fork type, center positive for stock ; Other type available by customer requested							
	CABLE								
NOTE	 All parameters are specifie DC voltage: The output vol Ripple & noise are measure Tolerance: includes set up Line regulation is measure The power supply is considered EMC directives. 	See page 2 ; Other type available by customer requested ed at 230VAC input, rated load, 25°C 70% RH ambient. Itage set at point measure by plug terminal & 50% load. red at 20MHz by using a 12" twisted pair terminated with a 0.1uf & 47uf capacitor. tolerance, line regulation, load regulation. d from low line to high line at rated load. dered as an independent unit, but the final equipment still need to re-confirm that the whole system complies with the easured at first cold start. Turning ON/OFF the power supply may lead to increase of the set up time.							









Plug Assignment

Standard plug: P1J (option)

P1J					
P/N	OUTPUT				
CENTER	+				

