


EN: This Datasheet is presented by the manufacturer.

Please visit our website for pricing and availability at www.hestore.hu.



# DSO1000A/B Series Portable Oscilloscopes

Data Sheet



Engineered to give you more scope than you thought you could afford



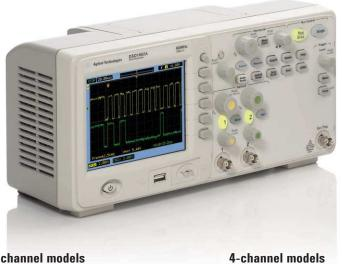


### More scope than you thought you could afford

Agilent's 1000 Series oscilloscopes deliver the performance and features you expect in a big scope – and the portability and low price you require in a small one. We've redefined the economy scope by giving you powerful signal capture and display, advanced measurement capabilities and accelerated productivity.



Weighing less than 7 pounds with a small footprint, the 1000 Series can go anywhere with ease.





2-channel models

DS01052B	50 MHz
DS01072B	70 MHz
DS01102B	100 MHz
DS01152B	150 MHz
DS01022A	200 MHz

DS01004A	60 MHz
DS01014A	100 MHz

200 MHz

Whether your job is designing products in R&D, teaching the next generation in education, or testing in manufacturing or service, the new 1000 Series oscilloscopes can help get it done with confidence.

### R&D



Figure 1. Features normally only found on much higher priced scopes equip the 1000 Series to be a powerful choice for R&D applications.

### **Education**

DS01024A



Figure 2. Economical prices make the 1000 Series ideal for teaching basic scientific and engineering measurements at lab stations in schools and universities.

### **Manufacturing**



Figure 3. Standard go/no-go mask testing is just one of the reasons manufacturing and service test demand 1000 Series solutions.

### For more information, visit www.agilent.com/find/DS01000

### Powerful signal capture and display

- · Wide viewing angle, bright color display
- Up to 20 kpts memory, up to 8x more than other scopes
- Up to 2 GSa/s sample rate
- Simultaneous viewing of main and zoomed waveforms
- 25% more viewing area with menus switched off



Figure 4. The bright, crisp display on the 1000 Series oscilloscope and its wide viewing angle let you quickly identify your signal activity.

### Capture long time periods with high resolution

1000A Series models provide up to 20 kpts and 1000B models provide up to 16 kpts of acquisition memory standard. The scope will maintain high-resolutionacquisitions even at slower timebase settings so you can see the details on your signals.

### See your signals more clearly

Every 1000 Series scope incorporates a bright, crisp LCD color display (300 cd/m²). You can quickly view your signal from almost any angle. Unlike conventional scopes that always require menus to be on, the entire 5.7-inch diagonal screen is available for full waveform display as needed.

## Simultaneous viewing of main and zoomed waveforms

Dual display shows your entire signal and zoomed in waveform details at the same time.

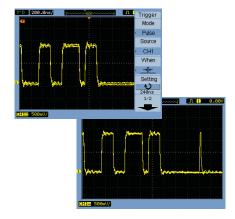


Figure 5. Turning off the menu gives almost 25% more viewing area for your signals.

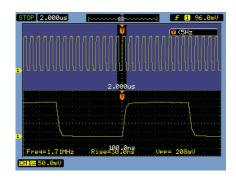


Figure 6. View a long record and the details of a zoom window simultaneously.

### **Advanced measurement capability**

- 23 automatic measurements
- Waveform math including FFT
- Standard go/no-go mask testing
- Sequential acquisition of up to 1000 trigger events
- Selectable high-pass, low-pass, band-pass, and band-reject digital filters

### 23 automatic measurements

All 1000 Series scopes come equipped with 23 automatic voltage, time and frequency measurements. Press the Measure key to bring up the three you use most often or display all single-channel measurements on the screen simultaneously.

### Sequence mode for easier debug

Record up to 1000 occurrences of a trigger event and then play them back to easily spot glitches or other anomalies for further examination. Store the waveforms to internal or external memory (USB flash drive).

### Digital filtering on waveforms

Apply a real-time digital filter of your choice to the input source waveform to eliminate unwanted frequencies from your display. Digital filtering selections include low-pass, high-pass, band-pass and band-reject filters. Frequency limits are selectable between 250 Hz and the full bandwidth of your oscilloscope.

### **Advanced triggering**

Triggering options for the 1000 Series include edge, pulse width, composite video, pattern ("A" models only) and alternate channel trigger modes. These modes ensure that you can capture and view hard-to-find signal conditions.

#### Remote programming (Only available on "A" models)

For remote instrument control over the built-in USB device port, utilize Agilent's I/O libraries with direct command control from Agilent VEE Pro, or National Instrument's I/O libraries and available instrument drivers for the 1000A Series scope in your application.

These NI certified drivers include Plug and Play for LabView and IVI for LabVIEW, LabWindows/CVI, and Measurement Studio for Visual Studio.

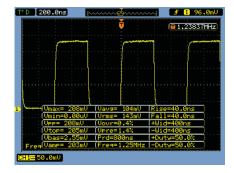


Figure 7. Display all single-channel measurements on screen simultaneously.

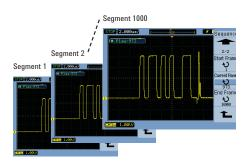


Figure 8. Use sequence mode to record up to 1000 triggers and review in playback mode for anomalies.

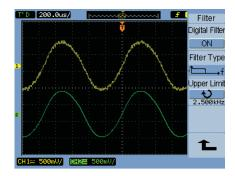


Figure 9. The Ch 1 waveform (Yellow) shows an unfiltered input and the Ch 2 waveform (Green) shows the same input signal with a low pass filter.

### **Accelerated productivity**

- Autoscale
- 11-Language localization of user interface, front panel controls, and manuals
- · Context-sensitive built-in help menus
- USB connectivity
- Free education student lab guide and professor slide set

### Make fast go/no-go decisions

Automatic pass/fail mask testing comes as a standard feature on all 1000 Series scopes. Acquire a "golden" waveform and define tolerance limits to create a test envelope. Create custom mask's based on XY tolerances and input those into the scope. Incoming signals will be compared to the allowable range and quickly flagged as pass or fail. This is ideal for manufacturing or service where you need to make decisions quickly.

#### Waveform math and FFT

Standard math functions include addition, subtraction or multiplication of any two input channels and Fast Fourier Transform (FFT) with four user-selectable windows (Rectangle, Hanning, Hamming and Blackman).

### Multi-language interface

Operate the oscilloscope in the language most familiar to you. The built-in help system, graphical user interface, front panel overlays and user's manual are available in eleven languages. Choose from: English, Japanese, simplified Chinese, traditional Chinese, Korean, German, French, Spanish, Russian, Portuguese, and Italian.

### **Autoscale**

Quickly display any active signals and automatically set the vertical, horizontal and trigger controls for optimal viewing with the press of the autoscale button. (This feature can be disabled or enabled for education customers).

### Connectivity

Built-in USB host and device ports and free IntuiLink software make documentation and PC connectivity easy. Store waveforms and setups to a USB flash drive, easily update scope firmware, document directly to a connected PC running Microsoft Word or Excel, and print to any PictBridge compatible printer.

#### **Education Resource Kit**

Agilent provides a variety of oscilloscope resource training tools to help your EE students come up-to-speed on what an oscilloscope is and how to use one. Downloadable resources include: EE student's oscilloscope lab guide and tutorial, Professor's Oscilloscope Fundamentals slide-set, probe loading experiment and oscilloscope application notes.

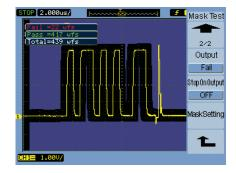


Figure 10. Mask testing provides a quick pass/fail comparison of an incoming signal to a test envelope you define.

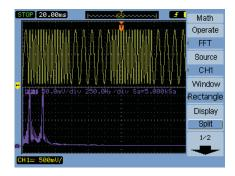


Figure 11. Built-in FFT enables easy spectral analysis on the time-domain signal.



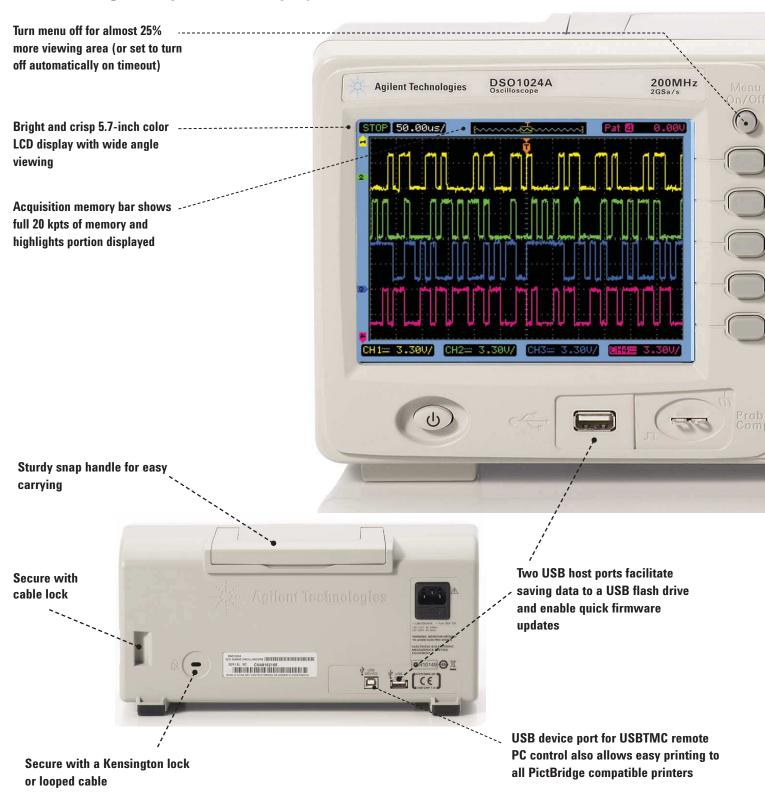
Figure 12. Choose from 11 different languages for oscilloscope interface and help.




### **Agilent 1000A Series portable oscilloscopes:**

Engineered to give you more scope than you thought you could afford

### **Powerful Signal Capture and Display**




### **Advanced Measurement Capabilities**




### **Agilent 1000B Series portable oscilloscopes:**

Engineered to give you more scope than you thought you could afford



**BNC** output

### **Advanced Measurement Capabilities**



User-friendly menu facilitates access to advanced features like mask test, sequence

Push-button knobs enhance usability, for example, the Main/Zoom knob zooms in on a particular section of waveform. Push to

Measurement cursors can be placed

23 automatic measurements with a "measure

Comprehensive trigger functions including edge, pulse width, composite video and

Four math functions for quick display:

### **Accelerated productivity**

Multi-language interface support and

Save up to 10 setups and waveform memories

Default setup quickly returns the scope to a known starting point

AutoScale to get your signal on screen fast with vertical, horizontal, and trigger controls automatically adjusted for best signal display

### **Performance characteristics**

Bandwidth (-3dB) <sup>1, 2</sup>	DS01052B:	DC to 50 MHz	
	DS01002A, DS01004A:	DC to 60 MHz	
	DS01072B:	DC to 70 MHz	
	DS01102B, DS01012A, DS01014A:	DC to 100 MHz	
	DS01152B:	DC to 150 MHz	
	DS01022A, DS01024A:	DC to 200 MHz	
Real-time sample rate	2 GSa/sec half channel interleaved, 1 GSa/sec all channels (A models)		
	1 GSa/sec half channel interleaved, 500	O MSa/sec all channela (B models)	
Memory depth	20 kpts half channel interleaved, 10 kpt	s all channels (A models)	
	16 kpts half channel interleaved, 8 kpts	all channels (B models)	
Channels	DS01052B, DS01002A, DS01072B, DS0	01102B, DS01012A, DS01152B, DS01022A : 2 channels	
	DS01004A, DS01014A, DS01024A : 4 c	hannels	
Vertical resolution	8 bits		
Vertical sensitivity (range)	2 mV/div to 10 V/div		
DC gain accuracy <sup>1</sup>	2 mV/div to 5 mV/div: ± 4.0% full scale (A and B models)		
	10 mV/div to 5 V/div: ± 3.0% full scale (A models only)		
	10 mV/div to 10 V/div: ± 3.0% full scale (B models only)		
Vertical zoom	Vertical expand		
Maximum input voltage	CAT I 300 Vrms, 400 Vpk; transient overvoltage 1.6kVpk		
Dynamic range	+6 divisions from center screen		
Time-base range	DS01022A, DS01024A:	1 nsec/div to 50 sec/div	
	DS01012A, DS01014A, DS01102B:	2 nsec/div to 50 sec/div	
	DS01002A, DS01004A, DS01052B, DS0	01072B: 5 nsec/div to 50 sec/div	
Selectable BW limit	20 MHz		
Horizontal modes	Main (Y-T), XY, delayed zoom and roll		
Input coupling	DC, AC and ground		
Input impedance	1 M $\Omega$ ±1% in parallel with 18 pF ± 3 pF (A models)		
	1 M $\Omega$ ±2% in parallel with 15 pF ± 3 pF (B models)		
Time scale accuracy <sup>1</sup>	± 50 ppm from 0 °C to 30 °C, (A models)		
	$\pm$ 50 ppm + 2 ppm per °C from 30 °C to	45 °C + 5 ppm × (years since manufacture) (A models)	
	$\pm$ 50 ppm over 1 ms (B models only)		

<sup>1.</sup> Denotes warranted specifications, all others are typical. Specifications are valid after a 30-minute warm-up period and ±10°C from firmware calibration temperature.

 $<sup>^{2}</sup>$  20 MHz (when vertical scale is set to < 5 mV)

### **Performance characteristics**

Acquisition modes		
Normal	Displays sampled data directly to the screen in real time	
Averaging	Selectable from 2, 4, 8,16, 32, 64, 128 or 256	
Sequence	Selectable 1 to 1,000 acquisition frames can be recorded, played back and stored in the scope memory or external USB memory	
Peak detect	Captures high-frequency glitches as narrow as 10 nsec (A models) and 20 nsec (B models) when viewing signals at slow sweep speeds Waveform display rolls from right to left. minimum horizontal scale setting is 50 msec/div.	
Roll		
Interpolation	Sin (x)/x	
Trigger coupling	AC, DC, LF reject, HF reject	
Trigger modes		
Force	Triggers immediately when front panel button is pressed	
Edge	Triggers on the positive and/or negative slope on any channel	
Video	Triggers on NTSC, PAL or SECAM video signals	
Pulse width	Triggers on pulse width greater than, equal to or less than a specific time limit, ranging from	
i dise widtii		
	20 nsec to 10 sec (A models) and 50ns to 10 sec (B models)	
Alternate	Triggers on two non-synchronized active channels	
Trigger source	Ch 1, 2, Ext, Ext/5, AC Line (edge only) (2 channel A models)	
	Ch 1, 2, Ext, AC Line (edge only) (B Models)	
	Ch 1, 2, 3, 4, Ext, Ext/5, AC Line (edge only) (4-channel A models)	
Trigger sensitivity <sup>1</sup>	≥5 mV/div: 1 div from DC to 10 MHz, 1.5 div from 10 MHz to full bandwidth	
	<5 mV/div: 1 div from DC to 10 MHz, 1.5 div from 10 MHz to 20 MHz	
Cursor measurement	Manual, track waveform or automatic measurement selections. Manual and track waveform selections provide readout of Horizontal $(X, \Delta X)$ and Vertical $(Y, \Delta Y)$	
Auto measurement		
Voltage	Maximum, minimum, peak-to-peak, top, base, amplitude, average, RMS, overshoot, preshoot	
Time	Period, frequency, rise time, fall time, + width, - width, +duty cycle, -duty cycle, delay A>B (rising edge),	
	delay A>B (falling edge), phase A>B (rising edge) and phase A>B (falling edge)	
Counter	Integrated 6-digit frequency counter on any channel. Counts up to the scope's bandwidth	
Display all measurements	Mode to display all single-channel automatic measurements simultaneously on the display	
Math functions	A+B, A-B, AxB, FFT	
	Source channel selection for A and B can be any combination of oscilloscope channels 1 and 2	
	(or 3 and 4 on 4 channel A models).	
AutoScale	Finds and displays all active channels, sets edge trigger modes on highest numbered channels, sets vertica	
	sensitivity on channels, time base to display ~2 periods. Requires minimum voltage >20 mVpp, 1% duty	
	cycle and minimum frequency >50 Hz	
Display	5.7 inch diagonal color QVGA TFT LCD display with 300 cd/m² backlight intensity	
Display persistence	OFF, Infinite	
Display types	Dots, Vectors	
Waveform update rate	400 waveforms/sec (A models)	
Travolomi apadio lato	200 wfm/sec (B models)	
	10 setups and 10 waveforms can be saved and recalled using internal non-volatile memory locations. 1 reference	
Save/Recall internal		
Save/Recall internal	waveform can be saved and recalled using an internal volatile memory location for visual comparisons.	
	Setups: STP saved and recalled (Note: setups not transferable between A and B models)	
Save/Recall internal Save/Recall external	Setups: STP saved and recalled (Note: setups not transferable between A and B models) Waveforms: WFM saved and recalled, CSV saved	
	Setups: STP saved and recalled (Note: setups not transferable between A and B models)	

<sup>1</sup> Denotes warranted specifications, all others are typical. Specifications are valid after a 30-minute warm-up period and ±10°C from firmware calibration temperature.

### **Performance characteristics**

1/0	
Standard ports	USB 2.0-compliant host port on front panel (A and B models) and rear panel (A models only) compatible with USB flash drives.  USB 2.0 device port for PictBridge compatible printing (A and B models) and USBTMC remote PC control (A models only)
Max transfer rate	USB 2.0 full-speed up to 12 Mb/sec
USB flash drive compatibility	Most FAT formatted <2 GB or FAT32 formatted <32 GB flash drives
Printer compatibility	PictBridge-compliant printers via USB device port

General characteristics	
Physical size	12.78 inches W $\times$ 6.21 inches H $\times$ 5.08 inches D (32.46 cm W $\times$ 15.78 cm H $\times$ 12.92 cm D) (A models) 11.9 inches W $\times$ 6.06 inches H $\times$ 5.23 inches D (30.3 cm W X 15.4 cm H X 13.3 cm D) (B models)
Weight	Net: 3.03 kgs (6.68 lbs) Shipping: 4.87 kgs (10.74 lbs) (A models) Net: 2.4 kgs (5.3lbs) Shipping: 3.87 kgs (8.3lbs) (B models)
Probe comp output	Frequency ~1 kHz; Amplitude ~3 V
Scope lock	Secure with a Kensington lock or looped cable through notch built into chassis

Power requirements	
Line range	100-240 VAC, 50/60 Hz ± 10%
Power usage	~60 W max (A models) ~50 W max (B models)

Environmental characteristics (A models)		
Ambient temperature	Operating 0°C to +40°C; non-operating -20°C to +60°C	
Humidity	Operating 90% RH at 40°C for 24 hr; non-operating 60% RH at 60°C for 24 hr	
Altitude	Operating to 4,400 m (15,000 ft); non-operating to 15,000 m (49,213 ft)	
Vibration	Agilent class GP and MIL-PRF-28800F; class 3 random	
Shock	Agilent class GP and MIL-PRF-28800F	
Pollution degree <sup>2</sup>	Normally only dry non-conductive pollution occurs.  Occasionally a temporary conductivity caused by condensation must be expected	
Indoor use	Rated for indoor use only	

Environmental characteristics (B models)		
Ambient temperature	Operating 10°C to +40°C; non-operating -20°C to +60°C	
Cooling Method	Fan force air flow	
Humidity	Operating; +35°C or below ≤90 % relative humidity ; non-operating +40°C ≤60 % relative humidity	
Altitude Operating	Operating to 3,000 m (9.842 ft); non-operating to 15,000 m (49,213 ft)	
Vibration	Agilent class GP and M-PRF-28800F; class 3 random	
Shock	Agilent class GP and M-PRF-28800F;	
Pollution degree <sup>2</sup>	Normally only dry non-conductive pollution occurs.  Occasionally a temporary conductivity caused by condensation must be expected	
Regulatory	Safety - UL61010-1:2003, CSA22.2 No. 61010-1:2003, EN61010-1:2001, IEC61010-1:2001. EMI – Passes IEC 61236 -1:2004 / EN 61326-1:2006 Meets EU EMC Directive 2004/108/EC requirements	
Indoor use	Rated for indoor use only	

### **Ordering information**

2 - Channel Models	Description
DS01052B	50 MHz, 1 GSa/s, 16 kpts, 2-ch
DS01072B	70 MHz, 1 GSa/s, 16 kpts, 2-ch
DS01102B	100 MHz, 1 GSa/s, 16 kpts, 2-ch
DS01152B	150 MHz, 1 GSa/s, 16 kpts, 2-ch
DS01022A	200 MHz, 2 GSa/s, 20 kpts, 2-ch

4 - Channel Models	Description
DS01004A	60 MHz, 2 GSa/s, 20 kpts, 4-ch
DS01014A	100 MHz, 2 GSa/s, 20 kpts, 4-ch
DS01024A	200 MHz, 2 GSa/s, 20 kpts, 4-ch



Soft carrying case for 1000 Series

**Rackmount kit for 1000A Series only** 

### **Accessories included:**

- · Documentation CD
- Localized front panel overlay (if language option other than English is chosen)
- · Power cord

- 10:1 passive probe for each input channel (2 or 4)
- Education student lab guide and professor slide set downloadable free from: www.aqilent.com/find/1000edu

### **Optional accessories:**

- N2738A Soft carrying case for 1000A/B Series
- N2739A Rackmount kit for 1000A Series (A models only)

### **Recommended probes**

- N2862B 150 MHz 10:1 passive probe (standard with 50, 60, 70, 100 MHz models)
- N2863B 300 MHz 10:1 passive probe (standard with 150, 200 MHz models)
- 10070D 20 MHz 1:1 passive probe
- 10076B 250 MHz, 100:1, 4 kV passive probe
- N2771B 50 MHz, 1000:1 30 kV passive probe
- N2791A 25 MHz, 700V differential probe
- N2891A 70 MHz, 7 kV differential probe
- 1146A 100 kHz, 100A AC/DC current probe (requires 9V battery)

#### **Software and Drivers**

• IntuiLink toolbar connectivity software downloadable free from www.agilent.com/find/intuilink



### www.agilent.com/find/myagilent

A personalized view into the information most relevant to you.



#### www.axiestandard.org

AdvancedTCA® Extensions for Instrumentation and Test (AXIe) is an open standard that extends the AdvancedTCA for general purpose and semiconductor test. Agilent is a founding member of the AXIe consortium.

#### **Agilent Channel Partners**

www.agilent.com/find/channelpartners

Get the best of both worlds: Agilent's measurement expertise and product breadth, combined with channel partner convenience.



Agilent Advantage Services is committed to your success throughout your equipment's lifetime. To keep you competitive, we continually invest in tools and processes that speed up calibration and repair and reduce your cost of ownership. You can also use Infoline Web Services to manage equipment and services more effectively. By sharing our measurement and service expertise, we help you create the products that change our world.

www.agilent.com/find/advantageservices



### www.agilent.com www.agilent.com/find/1000

For more information on Agilent Technologies' products, applications or services, please contact your local Agilent office. The complete list is available at:

#### www.agilent.com/find/contactus

#### **Americas**

Canada	(877) 894 4414
Brazil	(11) 4197 3600
Mexico	01800 5064 800
United States	(800) 829 4444

#### **Asia Pacific**

Australia	1 800 629 485	
China	800 810 0189	
Hong Kong	800 938 693	
India	1 800 112 929	
Japan	0120 (421) 345	
Korea	080 769 0800	
Malaysia	1 800 888 848	
Singapore	1 800 375 8100	
Taiwan	0800 047 866	
Other AP Countries (65) 375 8100		

#### **Europe & Middle East**

Belgium	32 (0) 2 404 93 40
Denmark	45 45 80 12 15
Finland	358 (0) 10 855 2100
France	0825 010 700*
	*0.125 €/minute
Germany	49 (0) 7031 464 6333
Ireland	1890 924 204
Israel	972-3-9288-504/544
Italy	39 02 92 60 8484
Netherlands	31 (0) 20 547 2111
Spain	34 (91) 631 3300
Sweden	0200-88 22 55
United Kingdom	44 (0) 118 927 6201

For other unlisted countries:

### www.agilent.com/find/contactus

Revised: October 11, 2012

Product specifications and descriptions in this document subject to change without notice.

© Agilent Technologies, Inc. 2012, 2013 Published in USA, February 7, 2013 5989-9368EN

