

EN: This Datasheet is presented by the manufacturer.

Please visit our website for pricing and availability at www.hestore.hu.

HC49/4H SMX Crystals

ISSUE 13; 28 SEPTEMBER 2004

Delivery Options

Please contact our sales office for current leadtimes

Holder Style

- HC49/4H SMX crystals are resistance welded, hermetically sealed in an inert atmosphere with glass to metal seals securing the lead wires. The lead wires are formed into a gull wing and mounted on a plastic former
- Lower profiles available, please contact our sales office

General Specifications

- Load Capacitance (C_L): 10pF to 75pF or Series
- Drive Level: 0.5mW max
- Static Capacitance (C₀): 9pF max
- Ageing: ±3ppm typical per year

Standard Frequency Tolerances and Stabilities

■ ±50ppm, ±100ppm

Operating Temperature Ranges

Storage Temperature Range

■ -55 to 125℃

Environmental Specification

- Shock: 981m/s² for 6ms, three shocks in each direction along three mutually perpendicular planes,
- Vibration: 10 to 60Hz 0.75mm displacement, 60 to 500Hz 98.1m/s² acceleration, 30 minute in each of three mutually perpendicular planes

Solder Condition

 For typical soldering conditions, please see the relevant page in Application Notes

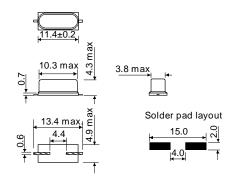
Marking

■ Frequency only

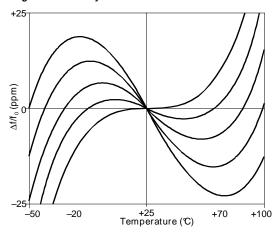
Minimum Order Information Required

■ Frequency + Holder + Frequency Tolerance @ 25℃ + Frequency Stability + Operating Temperature Range + Circuit Condition + Overtone Order

Outline in mm



Typical Frequency Vs Temperature Curves for various angles of AT-cut crystals

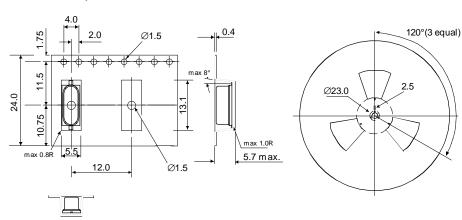


Electrical Specification - maximum limiting values

| Frequency Range | Frequency Tolerance @ 25°C ±2°C | Operating Temperature Range | Frequence Stability Available Over Operating Temperature | | ESR max. | Vibration Mode |
|-------------------|---------------------------------------|--------------------------------|---|---------|-------------|------------------------|
| | | | Minimum | Maximum | 1 | |
| 3.2 to < 5.0MHz | ±10ppm to ±100ppm | 0 to 50°C | ±15ppm | ±100ppm | 200Ω | Fundamental AT cut |
| | | −10 to 60°C | ±20ppm | ±100ppm | | |
| | | −20 to 70°C | ±20ppm | ±100ppm | | |
| | | −30 to 80°C | ±25ppm | ±100ppm | | |
| 5.0 to < 8.0MHz | ±10ppm to ±100ppm | 0 to 50°C | ±15ppm | ±100ppm | 120Ω | Fundamental AT cut |
| | | −10 to 60°C | ±20ppm | ±100ppm | | |
| | | −20 to 70°C | ±20ppm | ±100ppm | | |
| | | −30 to 80°C | ±25ppm | ±100ppm | | |
| 8.0 to < 12.0MHz | ±10ppm to ±100ppm | 0 to 50°C | ±10ppm | ±100ppm | 70Ω | Fundamental AT cut |
| | | −10 to 60°C | ±15ppm | ±100ppm | | |
| | | −20 to 70°C | ±15ppm | ±100ppm | | |
| | | −30 to 80°C | ±20ppm | ±100ppm | | |
| 12.0 to < 25.0MHz | ±10ppm to ±100ppm | 0 to 50°C | ±5ppm | ±100ppm | 50Ω | Fundamenta AT cut |
| | | −10 to 60°C | ±15ppm | ±100ppm | | |
| | | −20 to 70°C | ±15ppm | ±100ppm | | |
| | | −30 to 80°C | ±20ppm | ±100ppm | | |
| 25.0 to < 32.0MHz | ±10ppm to ±100ppm | 0 to 50°C | ±10ppm | ±100ppm | 40Ω | Fundamenta AT cut |
| | | −10 to 60°C | ±15ppm | ±100ppm | | |
| | | −20 to 70°C | ±15ppm | ±100ppm | | |
| | | −30 to 80°C | ±20ppm | ±100ppm | | |
| 25.0 to < 40.0MHz | Inclusive with Frequency Stability | 0 to 50°C | ±50ppm | ±100ppm | 50Ω | Fundamenta BT cut |
| | | −10 to 60°C | ±70ppm | ±100ppm | | |
| | | −20 to 70°C | ±100ppm | ±100ppm | | |
| 28.0 to < 86.0MHz | ±15ppm to ±100ppm | 0 to 50°C | ±15ppm | ±100ppm | 100Ω | 3rd Overtone AT cut |
| | | −10 to 60°C | ±20ppm | ±100ppm | | |
| | | −20 to 70°C | ±20ppm | ±100ppm | | |
| | | −30 to 80°C | ±25ppm | ±100ppm | | |

Note. For any other frequencies / specification please contact our sales office.

Outline in mm - Tape



Outline in mm - Reel

2.0