

EN: This Datasheet is presented by the manufacturer.

Please visit our website for pricing and availability at <u>www.hestore.hu</u>.

EVERLIGHT

DATASHEET

Infrared Receiver Module IRM-36xxT Series



Pin Configuration

1. OUT 2. GND

3. Vcc

Features

- · High protection ability against EMI
- · Circular lens for improved reception characteristics
- Available for various carrier frequencies
- min burst length: 10 cycles
- min gap length: 14 cycles
- · Low operating voltage and low power consumption
- · High immunity against ambient light
- · High immunity against TFT and PDP backlight
- · Long reception range
- High sensitivity
- · Pb free and RoHS compliant

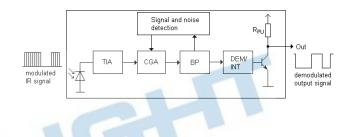
Description

The IRM-36xxT devices are DIP type infrared receivers which have been developed and designed by using the latest IC technology.

The PIN diode and preamplifier are assembled onto a lead frame and molded into a black epoxy package which operates as an IR filter.

The demodulated output signal can directly be decoded by a microprocessor.





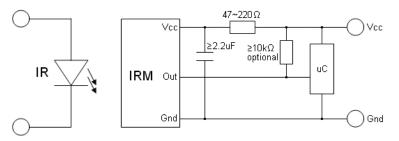
www.everlight.com



Applications

- AV equipment such as TV, VCR, DVD, CD, MD, etc.
- Toy applications
- · CATV set top boxes
- Multi-media Equipment
- Other devices using IR remote control

Application circuit



The RC Filter must be connected as close as possible to Vcc and GND pins.

Part number table

Model No.	Carrier Frequency
IRM-3636T	36 kHz
IRM-3638T	38 kHz
IRM-3640T	40 kHz

Ver□□ Release Date□ Confidential Level□狀態 □

Absolute Maximum Ratings (Ta=25°C)

Parameter	Symbol	Rating	Unit
Supply Voltage	V _{cc}	6	V
Operating Temperature	T _{opr}	-20 ~ +80	°C
Storage Temperature	T _{stg}	-40 ~ +85	°C
Soldering Temperature ^{*1}	T _{sol}	260	°C

^{*1} 4mm from mold body for less than 5 seconds

Electro-Optical Characteristics (T_a=25 $^{\circ}$ C, V_{cc}=5V)

Parameter	Symbol	MIN.	TYP.	MAX.	Unit	Condition
Current consumption	lcc		0.45	0.7	mA	No input signal
Supply voltage	V _{CC}	2.7	-	5.5	V	
Peak wavelength	λ_{p}		940		nm	
Reception range	L ₀	14	-			
	L ₄₅	6	2		- m	
Half angle(horizontal)	φ _h		±35		deg	See chapter ,Test method'
Half angle(vertical)	φν		±35		deg	
High level pulse width	Τ _Η	400		800	μs	Test signal according to figure 1
Low level pulse width	TL	400		800	μs	
High level output voltage	V _{OH}	Vcc-0.4			V	$I_{SOURCE} {\leq} 1 \mu A$
Low level output voltage	V _{OL}		0.2	0.5	V	I _{SINK} ≦2mA

Ver□□ Release Date□ Confidential Level□狀態□

EVERLIGHT

Test method

The specified electro-optical characteristics are valid under the following conditions.

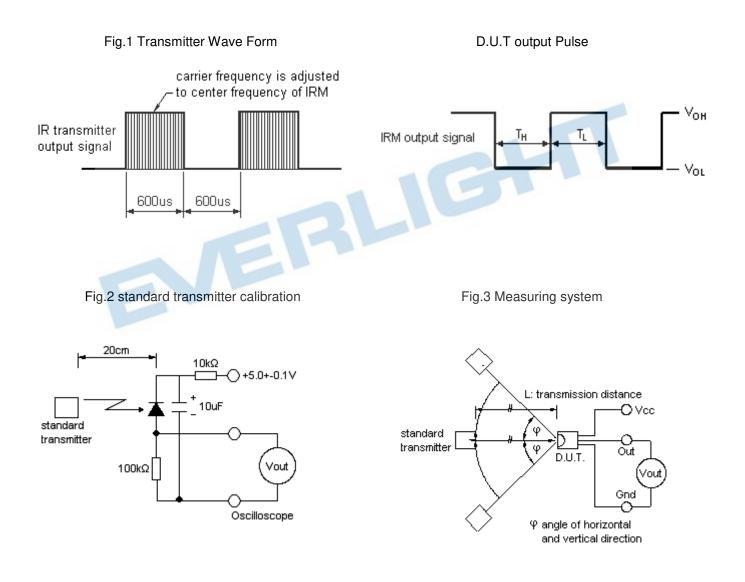
- 1. Measurement environment
- A place without extreme light reflections.
- 2. External light

The environment contains an ordinary, white fluorescent lamp without high frequency modulation. The color temperature is 2856K and the illumination at the IR receiver is less than 10 Lux ($E_v \leq 10$ Lux).

3. Standard transmitter

The test transmitter is calibrated by using the circuit shown in figure 2. The radiation intensity of the transmitter is adjusted until **Vo=400mVp-p.** Both, the test transmitter and the photo diode, have a peak wavelength of 940nm. The photo diode for calibration is PD438B (λp =940nm, Vr=5V).

4. The measurement system is shown in Fig.-3



Ver□□ Release Date□ Confidential Level□狀態 □

Typical Electro-Optical Characteristics Curves

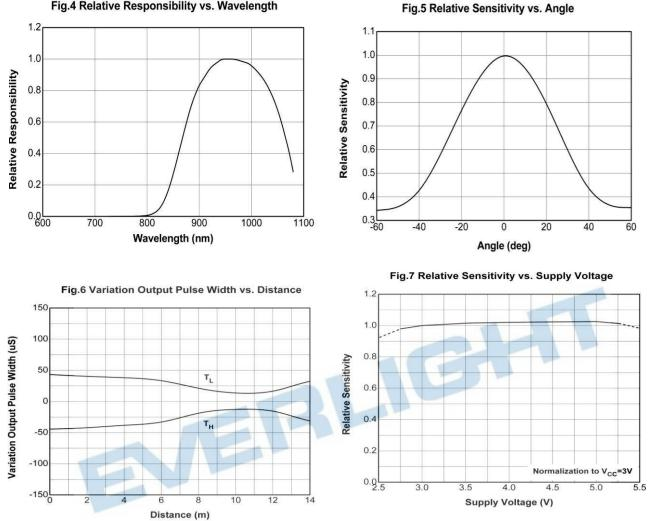


Fig.4 Relative Responsibility vs. Wavelength

EVERLIGHT

Fig.-9 Relative Transmission Distance vs.

Center Carrier Frequency -IRM-3638T

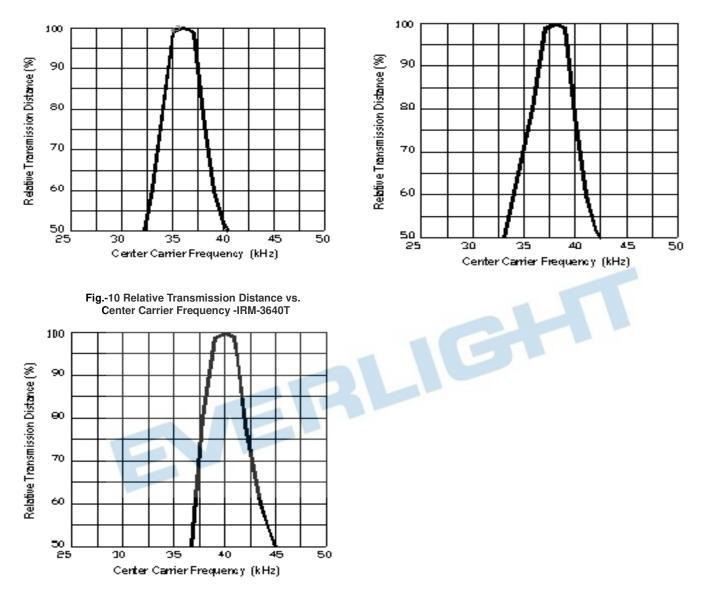
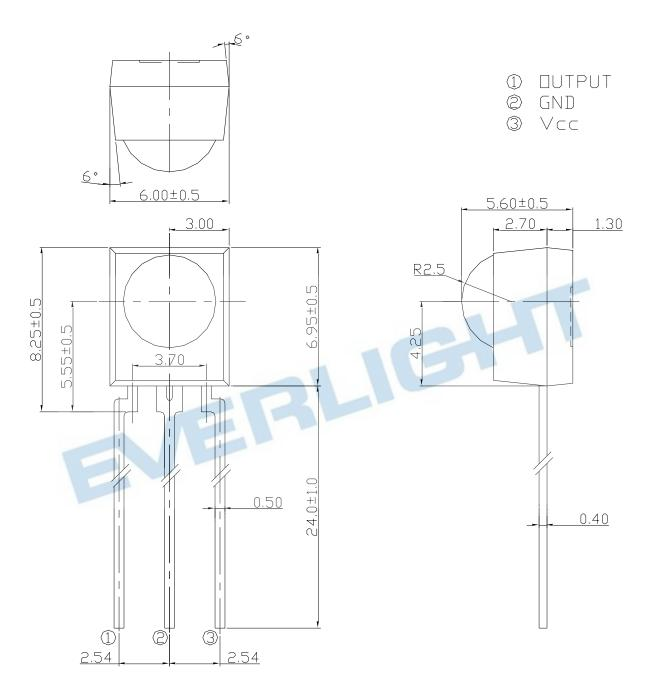


Fig.-8 Relative Transmission Distance vs. Center Carrier Frequency -IRM-3636T



Package Dimensions (Dimensions in mm)



Notes:

- 1. All dimensions are in millimeters.
- 2. Tolerances unless dimensions ±0.3mm.

Code compatibility

Protocol	Suitable	Protocol	Suitable
Matsushita	Yes	Sony 12 bit	Yes
NEC	Yes	Sony 15 bit	No
RC5	Yes	Sony 20 bit	No
RC6 ¹⁾	Yes	Sharp	Yes
Toshiba	Yes	Zenith	Yes
RCA	No	Continuous Code	No

1) RC6 is only compatible if the data low time is 25ms or more.

Device Marking



- 4 denotes Carrier frequency

Packing Quantity

1500 pcs / Box 10 Boxes / Carton

Ver□□ Release Date□ Confidential Level□狀態□

Disclaimer

9

- 1. Above specification may be changed without notice. EVERLIGHT will reserve authority on material change for above specification.
- 2. The graphs shown in this datasheet are representing typical data only and do not show guaranteed values.
- 3. When using this product, please observe the absolute maximum ratings and the instructions for use outlined in these specification sheets. EVERLIGHT assumes no responsibility for any damage resulting from use of the product which does not comply with the absolute maximum ratings and the instructions included in these specification sheets.
- 4. These specification sheets include materials protected under copyright of EVERLIGHT. Reproduction in any form is prohibited without the specific consent of EVERLIGHT.
- 5. This product is not intended to be used for military, aircraft, automotive, medical, life sustaining or life saving applications or any other application which can result in human injury or death. Please contact authorized Everlight sales agent for special application request.