

#### **EN:** This Datasheet is presented by the manufacturer.

Please visit our website for pricing and availability at <u>www.hestore.hu</u>.

TOSHIBA Photocoupler GaAs IRED & Photo-Triac

# TLP161J

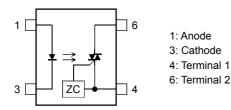
Triac Drive Programmable Controllers AC-Output Module Solid State Relay

The TOSHIBA mini flat coupler TLP161J is a small outline coupler, suitable for surface mount assembly.

The TLP161J consists of a photo triac, optically coupled to a gallium arsenide infrared emitting diode.

- Zero-voltage crossing turn-on
- Peak off-state voltage: 600 V (min)
- Trigger LED current: 10 mA (max)
- On-state current: 70 mA (max)
- Isolation voltage: 2500 Vrms (min)
- UL recognized: UL1577, file No. E67349

#### **Pin Configurations**



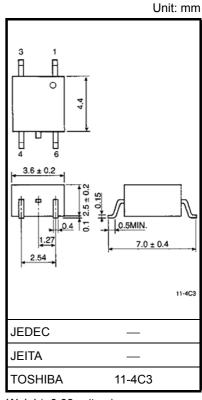


**Trigger LED Current** 

Classification (*)	Trigger LED	Marking of Classification	
	$V_T = 6 V$ ,		
	Min	Max	
(IFT7)		7	Τ7
Standard		10	T7, Blank

\*: Ex. (IFT7): TLP161J (IFT7)

Note: Application type name for certification test, please use standard product type name, i.e. TLP161J (IFT7): TLP161J



Weight: 0.09 g (typ.)

Absolute Maximum Ratings (Ta = 25°C)

Characteristics			Symbol	Rating	Unit	
	Forward current		١ <sub>F</sub>	50	mA	
LED	Forward current de $(Ta \ge 53^{\circ}C)$	erating	∆I <sub>F</sub> /°C	-0.7	mA/°C	
	Peak forward curre (100 μs pulse, 100		I <sub>FP</sub>	1	А	
	Reverse voltage		V <sub>R</sub>	5	V	
	Junction temperatu	ire	Tj	125	°C	
	Off-state output ter	minal voltage	V <sub>DRM</sub>	600	V	
	On-state RMS current	Ta = 25°C	I	70	mA	
Detector		Ta = 70°C	I <sub>T(RMS)</sub>	40	mA	
	On-state current de (Ta ≥ 25°C)	erating	∆I <sub>T</sub> /°C	-0.67	mA/°C	
	Peak on-state curre (100 μs pulse, 120		I <sub>TP</sub>	2	А	
	Peak non-repetitive (P <sub>W</sub> = 10 ms)	e surge current	I <sub>TSM</sub>	1.2	А	
	Junction temperatu	ire	Tj	115	°C	
Storage temperature range			T <sub>stg</sub>	T <sub>stg</sub> –55 to 125		
Operating temperature range			T <sub>opr</sub>	-40 to 100	°C	
Lead soldering temperature (10 s)			T <sub>sol</sub>	260	°C	
Isolation voltage (AC, 1 minute, R.H. $\leq$ 60%) (Note)			BVS	2500	Vrms	

Note: Using continuously under heavy loads (e.g. the application of high temperature/current/voltage and the significant change in temperature, etc.) may cause this product to decrease in the reliability significantly even if the operating conditions (i.e. operating temperature/current/voltage, etc.) are within the absolute maximum ratings.

Please design the appropriate reliability upon reviewing the Toshiba Semiconductor Reliability Handbook ("Handling Precautions"/"Derating Concept and Methods") and individual reliability data (i.e. reliability test report and estimated failure rate, etc.).

#### **Recommended Operating Conditions**

Characteristics	Symbol	Min	Тур.	Max	Unit
Supply voltage	V <sub>AC</sub>			240	Vac
Forward current	١ <sub>F</sub>	15	20	25	mA
Peak on-state current	I <sub>TP</sub>	_	_	1	А
Operating temperature	T <sub>opr</sub>	-25	_	85	°C

Note: Recommended operating conditions are given as a design guideline to obtain expected performance of the device. Additionally, each item is an independent guideline respectively. In developing designs using this product, please confirm specified characteristics shown in this document.

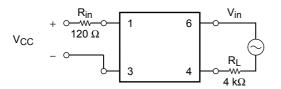
Note: Device considered a two terminal device: Pins 1 and 3 shorted together and pins 4 and 6 shorted together.

#### Individual Electrical Characteristics (Ta = 25°C)

	Characteristics	Symbol	Test Condition	Min	Тур.	Max	Unit
LED	Forward voltage	VF	I <sub>F</sub> = 10 mA	1.0	1.15	1.3	V
	Reverse current	I <sub>R</sub>	$V_R = 5 V$	_	_	10	μΑ
	Capacitance	CT	V = 0, f = 1 MHz	_	30	—	pF
Detector	Peak off-state current	I <sub>DRM</sub>	V <sub>DRM</sub> = 600 V	_	10	1000	nA
	Peak on-state voltage	V <sub>TM</sub>	I <sub>TM</sub> = 70 mA	_	1.7	2.8	V
	Holding current	Ι <sub>Η</sub>		_	0.6	—	mA
	Critical rate of rise of off-state voltage	dv/dt	V <sub>in</sub> = 240 Vrms, Ta = 85°C (Figure 1)	200	500	_	V/µs
	Critical rate of rise of commutating voltage	dv/dt(c)	V <sub>in</sub> = 60 Vrms, I <sub>T</sub> = 15 mA (Figure 1)	_	0.2	_	V/µs

### **Coupled Electrical Characteristics (Ta = 25°C)**

Characteristics	Symbol	Test Condition	Min	Тур.	Max	Unit
Trigger LED current	I <sub>FT</sub>	$V_{T} = 6 V$	_	5	10	mA
Inhibit voltage	VIH	I <sub>F</sub> = Rated I <sub>FT</sub>	—	_	50	V
Leakage in inhibited state	IIH	$I_F = Rated I_{FT}, V_T = Rated V_{DRM}$	—	200	600	μΑ
Capacitance (input to output)	CS	V <sub>S</sub> = 0, f = 1 MHz	—	0.8	_	pF
Isolation resistance	R <sub>S</sub>	$V_S=500$ V, R.H. $\leq 60\%$	$1 \times 10^{12}$	10 <sup>14</sup>	_	Ω
	BVS	AC, 1 minute	2500	_	_	Vrms
Isolation voltage		AC, 1 second, in oil	_	5000	_	
		DC, 1 minute, in oil		5000		Vdc



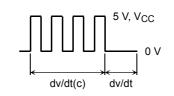
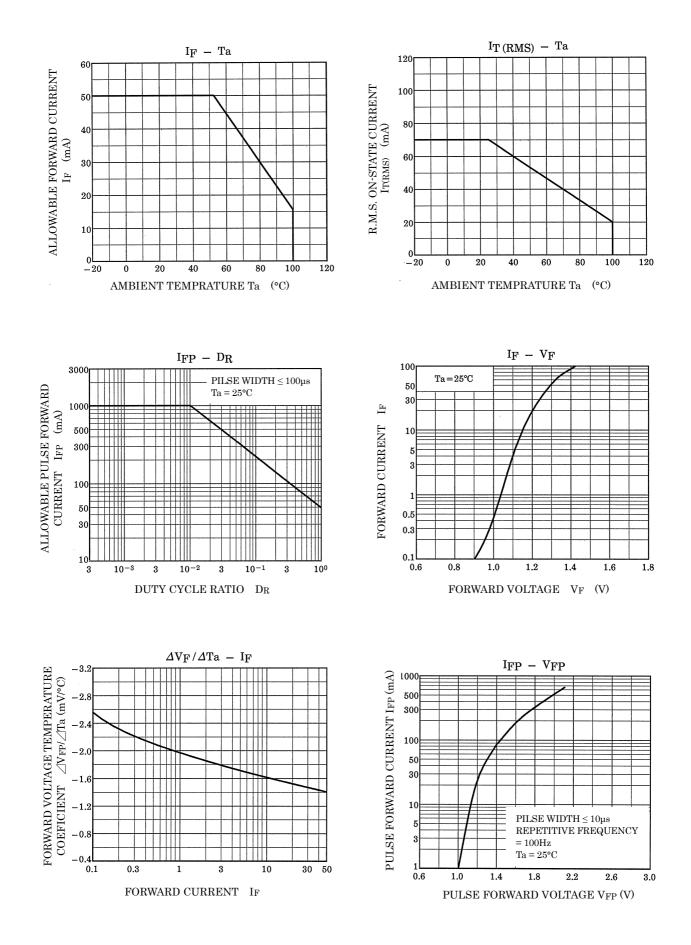
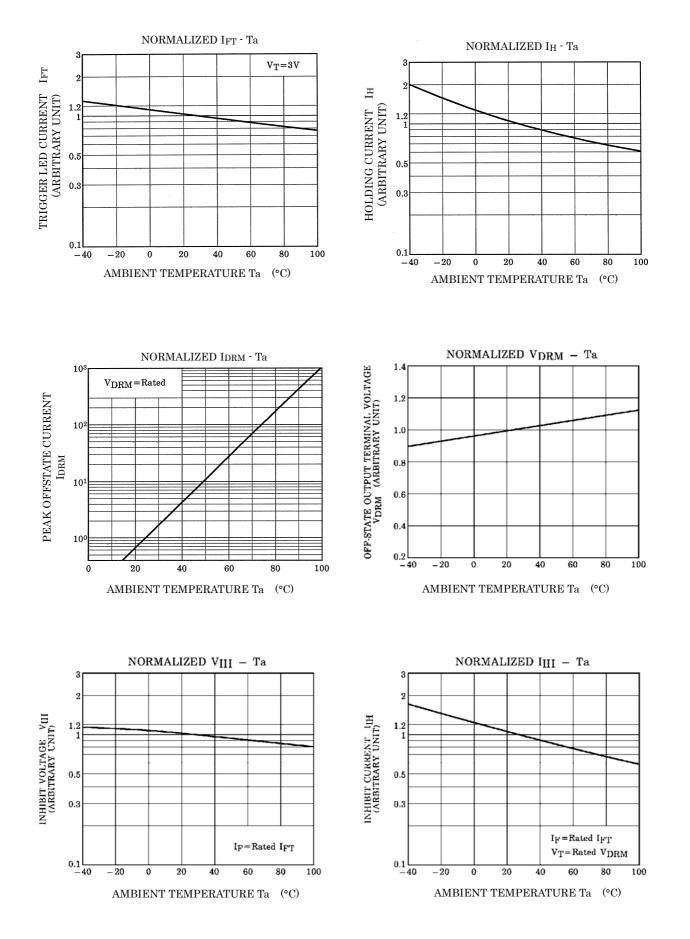


Figure 1 dv/dt Test Circuit

## **TOSHIBA**



## TOSHIBA



#### **RESTRICTIONS ON PRODUCT USE**

- Toshiba Corporation, and its subsidiaries and affiliates (collectively "TOSHIBA"), reserve the right to make changes to the information in this document, and related hardware, software and systems (collectively "Product") without notice.
- This document and any information herein may not be reproduced without prior written permission from TOSHIBA. Even with TOSHIBA's written permission, reproduction is permissible only if reproduction is without alteration/omission.
- Though TOSHIBA works continually to improve Product's quality and reliability, Product can malfunction or fail. Customers are responsible for complying with safety standards and for providing adequate designs and safeguards for their hardware, software and systems which minimize risk and avoid situations in which a malfunction or failure of Product could cause loss of human life, bodily injury or damage to property, including data loss or corruption. Before customers use the Product, create designs including the Product, or incorporate the Product into their own applications, customers must also refer to and comply with (a) the latest versions of all relevant TOSHIBA information, including without limitation, this document, the specifications, the data sheets and application notes for Product and the precautions and conditions set forth in the "TOSHIBA Semiconductor Reliability Handbook" and (b) the instructions for the application with which the Product will be used with or for. Customers are solely responsible for all aspects of their own product design or applications, including but not limited to (a) determining the appropriateness of the use of this Product in such design or applications; (b) evaluating and determining the applicability of any information contained in this document, or in charts, diagrams, programs, algorithms, sample application circuits, or any other referenced documents; and (c) validating all operating parameters for such designs and applications. TOSHIBA ASSUMES NO LIABILITY FOR CUSTOMERS' PRODUCT DESIGN OR APPLICATIONS.
- PRODUCT IS NEITHER INTENDED NOR WARRANTED FOR USE IN EQUIPMENTS OR SYSTEMS THAT REQUIRE EXTRAORDINARILY HIGH LEVELS OF QUALITY AND/OR RELIABILITY, AND/OR A MALFUNCTION OR FAILURE OF WHICH MAY CAUSE LOSS OF HUMAN LIFE, BODILY INJURY, SERIOUS PROPERTY DAMAGE AND/OR SERIOUS PUBLIC IMPACT ("UNINTENDED USE"). Except for specific applications as expressly stated in this document, Unintended Use includes, without limitation, equipment used in nuclear facilities, equipment used in the aerospace industry, medical equipment, equipment used for automobiles, trains, ships and other transportation, traffic signaling equipment, equipment used to control combustions or explosions, safety devices, elevators and escalators, devices related to electric power, and equipment used in finance-related fields. IF YOU USE PRODUCT FOR UNINTENDED USE, TOSHIBA ASSUMES NO LIABILITY FOR PRODUCT. For details, please contact your TOSHIBA sales representative.
- Do not disassemble, analyze, reverse-engineer, alter, modify, translate or copy Product, whether in whole or in part.
- Product shall not be used for or incorporated into any products or systems whose manufacture, use, or sale is prohibited under any
  applicable laws or regulations.
- The information contained herein is presented only as guidance for Product use. No responsibility is assumed by TOSHIBA for any infringement of patents or any other intellectual property rights of third parties that may result from the use of Product. No license to any intellectual property right is granted by this document, whether express or implied, by estoppel or otherwise.
- ABSENT A WRITTEN SIGNED AGREEMENT, EXCEPT AS PROVIDED IN THE RELEVANT TERMS AND CONDITIONS OF SALE FOR PRODUCT, AND TO THE MAXIMUM EXTENT ALLOWABLE BY LAW, TOSHIBA (1) ASSUMES NO LIABILITY WHATSOEVER, INCLUDING WITHOUT LIMITATION, INDIRECT, CONSEQUENTIAL, SPECIAL, OR INCIDENTAL DAMAGES OR LOSS, INCLUDING WITHOUT LIMITATION, LOSS OF PROFITS, LOSS OF OPPORTUNITIES, BUSINESS INTERRUPTION AND LOSS OF DATA, AND (2) DISCLAIMS ANY AND ALL EXPRESS OR IMPLIED WARRANTIES AND CONDITIONS RELATED TO SALE, USE OF PRODUCT, OR INFORMATION, INCLUDING WARRANTIES OR CONDITIONS OF MERCHANTABILITY, FITNESS FOR A PARTICULAR PURPOSE, ACCURACY OF INFORMATION, OR NONINFRINGEMENT.
- GaAs (Gallium Arsenide) is used in Product. GaAs is harmful to humans if consumed or absorbed, whether in the form of dust or vapor. Handle with care and do not break, cut, crush, grind, dissolve chemically or otherwise expose GaAs in Product.
- Do not use or otherwise make available Product or related software or technology for any military purposes, including without limitation, for the design, development, use, stockpiling or manufacturing of nuclear, chemical, or biological weapons or missile technology products (mass destruction weapons). Product and related software and technology may be controlled under the applicable export laws and regulations including, without limitation, the Japanese Foreign Exchange and Foreign Trade Law and the U.S. Export Administration Regulations. Export and re-export of Product or related software or technology are strictly prohibited except in compliance with all applicable export laws and regulations.
- Please contact your TOSHIBA sales representative for details as to environmental matters such as the RoHS compatibility of Product. Please use Product in compliance with all applicable laws and regulations that regulate the inclusion or use of controlled substances, including without limitation, the EU RoHS Directive. TOSHIBA ASSUMES NO LIABILITY FOR DAMAGES OR LOSSES OCCURRING AS A RESULT OF NONCOMPLIANCE WITH APPLICABLE LAWS AND REGULATIONS.