

### **EN:** This Datasheet is presented by the manufacturer.

Please visit our website for pricing and availability at <u>www.hestore.hu</u>.



# **Quick Start Guide**

Home Security Wi-Fi Camera



STEP 1

## DOWNLOAD APP

Get the **Tapo** app from the Apple App Store or Google Play.

Download on the App Store Google Play

## STEP 2

# **POWER UP**

Plug in your camera and wait until the LED blinks red and green.



# SET UP

Tap the  $\oplus$  button in the app and select your model. Follow app instructions to complete setup.





 $\bigcirc$ 

## **LED** Indication

Solid Red Starting up.

Solid Green Connected to Wi-Fi

**Blinking Red** Camera resetting. Blinking Red and Green Ready for setup.

Blinking Green Slowly Connecting to Wi-Fi.

**Blinking Green Quickly** Camera updating.

# Mounting Kit



Camera



Mounting Template



Anchors (for wall mounting)

## **Mounting Instructions**

#### 1. Mark Position

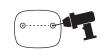
Place the mounting template where you want the camera. For wall mounting, drill two holes through two circles.

#### 2. Affix Screws

Affix two mounting screws with the help of mounting template. For wall mounting, insert two anchors into holes and screw the screws into the anchors.

#### 3. Secure Camera

Hang your camera on the screws.



©·····

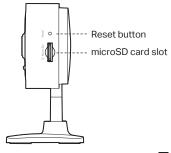
## Appearance

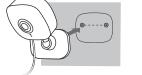
#### **Reset Button**

While the camera is powered on, press and hold the Reset button for at least 5 seconds until the LED blinks red. The camera will reset and reboot.

#### microSD Card Slot

Insert a microSD card and initialize it on the Tapo app for local recording.





For technical support, the user guide and more information, please visit https://www.tapo.com/support/

- . Keep the device away from water, fire, humidity or hot environments.
- Do not use damaged charger or USB cable to charge the device.
- Do not use any other chargers than those recommended.
- Do not use the device where wireless devices are not allowed.
- Adapter shall be installed near the equipment and shall be easily accessible.

Use only power supplies which are provided by manufacturer and in the original packing of this product. If you have any questions, please don't hesitate to contact us.
 For indoor use only.

- Do not disassemble, repair or modify the product.
- Do not use the product if the casing has been broken. Danger of electric shock.
- Never touch the product with wet hands.
- Do not expose to heavy rain or any type of moisture.
- Do not place near automatically controlled devices such as fire alarms. Radio waves emitted from this product may cause such devices to malfunction resulting in an accident.
- Observe restrictions on using wireless products in fuel depots, chemical plants or when blasting operations are in progress.
- . Do not use liquid to clean the product. Only use a dry cloth.
- Never put metal objects inside the product. If a metal object enters the product turn
  off the circuit breaker and contact an authorised electrician.
- This product is not intended to be used when providing medical care. Consult the manufacturer of any personal medical devices, such as pacemakers or hearing aids to determine if they are adequality shielded from external RF (radio frequency) energy.
- Do not use this product in health care facilities. Hospitals or health care facilities may be using equipment that could be sensitive to external RF energy.
- Do not use this product near water for example near a bath tub, wash bowl, kitchen sink or laundry tub, in a wet basement or near a swimming pool.
- The product should be kept free from excessive smoke, dust or high temperature and vibration.
- This product should not be exposed to direct sunlight
- · Do not place heavy objects on top of the product.
- When you leave the product unused for a long time unplug the product from the power outlet.
- Product should be kept away from heat sources such as radiators, cookers etc. it should not be placed in rooms where the temperature is less than 0 degrees or greater than 40 degrees. Damp basements should also be avoided.
- This product may interfere with other electronic products such as TV, radios, personal computers, phones or other wireless devices.

Operating Temperature: 0 °C ~ 40°C (32°F ~ 104°F)

Operating Humidity: 10%~95%RH, Non-condensing

Please read and follow the above safety information when operating the device. We cannot guarantee that no accidents or damage will occur due to improper use of the device. Please use this product with care and operate at your own risk.