

EN: This Datasheet is presented by the manufacturer.

Please visit our website for pricing and availability at <u>www.hestore.hu</u>.

Patchcords and pigtails

SILVER GRADE PATCHCORDS & PIGTAILS

Fibrain optical connection components are specifically designed and based on connectors, which comply with IEC/ PN-EN 61754 and IEC/PN –EN 61755. Patchcords & Pigtails of Silver Grade are available in a singlemode and multimode configuration with various types of connectors, cables and optical fibers. Fully automated preparation and polishing process ensure the highest quality and reliability. Therefore, detailed selection of the manufacturing components ensures the highest quality of the component.

Series	Connector		Poot tuno	Longth	Cable	Fiber	Cable	Colo		
Series	A	В	Boot type	Length	Capie	riber	diameter	COIO	COIOI	
S-Silver	SC	SC	S-standard	001.0	SX patchcord simplex	A SMF G.652D	09 0.9 mm	OR*		
	SCA	SCA			DX patchcord duplex	B SMF G655	16 1.6 mm	Υ*		
	LC	LC			P9 pigtail 900 µm	C SMF G656	18 1.8 mm	GR		
	LCA	LCA			PS pigtail simplex cable	D SMF G657A1	28 2.8 mm	GY		
	FC	FC			PD pigtail duplex cable	E SMF G657A2		BL		
	FCA	FCA				F SMF G657B2		BK		
	E2	E2				G SMF G657B3		V		
	E2A	E2A				h MMF 0M1		R		
	ST	ST				I MMF 0M2		W		
	MU	MU				J MMF 0M2+		AQ		
	DIN	DIN				K MMF 0M3		BR		
		XX				L MMF 0M4		Р		



Features

- Comply with IEC, TIA/EIA requirements,
- → High quality and repeatability of the transmission parameters,
- → Connectors are constructed from high quality plastic, resistant to corrosion and high temperatures with UL94-V0 flammability index or the high quality metal resistant to corrosion,
- → Good value for money,
- → Wide range of available fibers and connectors.

> Applications

- → Telecommunication networks,
- \rightarrow Local area network (LAN),
- → FTTx, FTTD, FTTB, FTTH networks,
- → CATV solutions,
- → CWDM network

Technical specifications

Parameter	Connectors					
rarameter	SM PC	SM APC	ММ РС			
Insertion Loss IL _{Max} against MASTER Acc. IEC 61300-3-4	≤ 0.35 dB	≤ 0.35 dB	≤ 0.35 dB			
Insertion Loss IL _{TYP} against MASTER Acc. IEC 61300-3-4	≤ 0.28 dB	≤ 0.28 dB	≤ 0.25 dB			
Return Loss Acc. IEC 61300-3-6	≥ 50 dB	≥ 60 dB	≥ 30 dB			

*Standard colors of external tube for 1.6-2.8mm cables, other colors can be ordered by a customer on request. Colors in the table concern 0.9mm tube.

S-SCA-SCA-S-002.0-SX-A-18-Y Fibrain Silver Grade Patchcord, with SC APC connectors at both side, simplex, 2m length, G.652D, 1.8 mm cable diameter, yellow coat.

Available connectors for Silver Grade patchcords and pigtails:

- \rightarrow SC PC/APC,
- → FC PC/APC
- → E2000 PC/APC
- → LC PC/AP
- → ST P
- \rightarrow DIN
- → MU

Available fibers:

- → G652
- → 6655
- → G657A
- → C65*
- > C0/10
- > 50/125 01/12
- E = = = = = = ,
 E = = = = ,
 E = = = ,
 E = = ,
 E = ,
 E = ,
 E = ,
 E = ,
 E = ,
 E = ,
 E = ,
 E = ,
 E = ,
 E = ,
 E = ,
 E = ,
 E = ,
 E = ,
 E = ,
 E = ,
 E = ,
 E = ,
 E = ,
 E = ,
 E = ,
 E = ,
 E = ,
 E = ,
 E = ,
 E = ,
 E = ,
 E = ,
 E = ,
 E = ,
 E = ,
 E = ,
 E = ,
 E = ,
 E = ,
 E = ,
 E = ,
 E = ,
 E = ,
 E = ,
 E = ,
 E = ,
 E = ,
 E = ,
 E = ,
 E = ,
 E = ,
 E = ,
 E = ,
 E = ,
 E = ,
 E = ,
 E = ,
 E = ,
 E = ,
 E = ,
 E = ,
 E = ,
 E = ,
 E = ,
 E = ,
 E = ,
 E = ,
 E = ,
 E = ,
 E = ,
 E = ,
 E = ,
 E = ,
 E = ,
 E = ,
 E = ,
 E = ,
 E = ,
 E = ,
 E = ,
 E = ,
 E = ,
 E = ,
 E = ,
 E = ,
 E = ,
 E = ,
 E = ,
 E = ,
 E = ,
 E = ,
 E = ,
 E = ,
 E = ,
 E = ,
 E = ,
 E = ,
 E = ,
 E = ,
 E = ,
 E = ,
 E = ,
 E = ,
 E = ,
 E = ,
 E = ,
 E = ,
 E = ,
 E = ,
 E = ,
 E = ,
 E = ,
 E = ,
 E = ,
 E = ,
 E = ,
 E = ,
 E = ,
 E = ,
 E = ,
 E = ,
 E = ,
 E = ,
 E = ,
 E = ,
 E = ,
 E = ,
 E = ,
 E = ,
 E = ,
 E = ,
 E = ,
 E = ,
 E = ,
 E = ,
 E = ,
 E = ,
 E = ,
 E = ,
 E = ,
 E = ,
 E = ,
 E = ,
 E = ,
 E = ,
 E = ,
 E = ,
 E = ,
 E = ,
 E = ,
 E = ,
 E = ,
 E = ,
 E = ,
 E = ,
 E = ,<
- → 62 5/125 OM1



GOLD GRADE PATCHCORDS & PIGTAILS

Fibrain optical components are specifically designed and based on connectors, which comply with IEC/PN-EN 61754 and IEC/PN –EN 61755 requirements. Patchcords & Pigtails of Gold Grade are available in singlemode and multimode option with various type of connectors, cables and optical fibers. Fully automated preparation and polishing process ensure the highest quality and reliability. Therefore, detailed selection of the manufacturing components ensures the highest quality of the product. Patchcords & Pigtails of Gold Grade are available with 3 different designs of boots, which protect the bend radius of the optical fibers. Apart from standard boots, there are mini and flexi-angle available. The boot in the mini option limits the total length of a connector and boot, whereas the flexi-angle boot is designed to bend in a 0-90° angle range. Available options of the boots are given in the table below. There is no possibility to mix various types of boots on a patchcord- as from the both sides a patchcord is terminated with the same type of boots.

Series	Conr	ector	Post turo	Longth	Cable	Fiber	Cable	Col	
Series	Α	В	Boot type	Length	Cable	riber	diameter	CON	UI
G-Gold	SC	SC	S-Standard	001.0	SX patchcord simplex	A SMF G.652D	09 0.9 mm	OR*	
	SCA	SCA	M-Mini		DX patchcord duplex	B SMF G655	16 1.6 mm	Υ*	
	LC	LC	F-Flex- angled		P9 pigtail 900 µm	C SMF G656	18 1.8 mm	GR	
	LCA	LCA			PS pigtail simplex cable	D SMF G657A1	28 2.8 mm	GY	
	FC	FC			PD pigtail duplex cable	E SMF G657A2		BL	
	FCA	FCA				F SMF G657B2		BK	
	E2	E2				G SMF 657B3		V	
	E2A	E2A				h MMF 0M1		R	
	ST	ST				I MMF 0M2		W	
	MU	MU				J MMF 0M2+		AQ	
	DIN	DIN				K MMF 0M3		BR	
		XX				L MMF 0M4		Р	

*Standard colors of external tube for 1.6-2.8mm cables, other colors can be ordered by a customer on request. Colors in the table concern 0.9mm tube.

G-SCA-SCA-S-002.0-SX-A-18-Y Fibrain Gold Grade Patchcord, with SC APC connectors at both side, simplex, 2m length, G.652D, 1.8 mm cable diameter, yellow coat.

Available boots

		Boot type**	
Parameter	Standard boots 0.9/2.0/3.0 mm	Mini boots 0.9/2.0/3.0 mm	Flex-Angled boots 2.0/3.0 mm
SC PC	\odot	\odot	\odot
SC APC	\odot	\odot	\odot
LC PC	\odot	\odot	\odot
LC APC	۲	\odot	\odot
FC PC	\odot	\odot	-
FC APC	۲	\odot	-
ST PC	\odot	\odot	-
E2000 PC	\odot	-	-
E2000 APC	\odot	-	-
DIN	\odot	-	-
MU	\odot	-	-

**There is no possibility to mix various type of boots on a patchcord- as from the both sides a patchcord is terminated with the same type of boots.



+ Features

- → Comply with IEC, TIA/EIA requirements
- → High quality and repeatability of the transmission parameters,
- → Connectors are constructed from high quality plastic, resistant to corrosion and high temperatures with UL94-V0 flammability index or the high quality metal resistant to corrosion
- → Good value for mone
- → Wide range of available connectors and optica fibers.

Applications

- \rightarrow Telecommunication network
- \rightarrow Local area network (LAN).
- → FTTx, FTTD, FTTB, FTTH networks,
- → CATV solutions,
- → CWDM networks

Technical specifications

Parameter	Connectors					
Parameter	SM PC	SM APC	MM PC			
Insertion Loss IL _{MAX} against MASTER Acc. IEC 61300-3-4	≤ 0.17 dB	≤ 0.20 dB	≤ 0.20 dB			
Insertion Loss IL _{TYP} against MASTER Acc. IEC 61300-3-4	≤ 0.15 dB	≤ 0.16 dB	≤ 0.12 dB			
Return Loss Acc. IEC 61300-3-6	≥ 55 dB	≥ 65 dB	≥ 35 dB			



TITANIUM GRADE PATCHCORDS & PIGTAILS

Fibrain Titanium series of patchcords and pigtails is intended for the most demanding customers. High optical parameters, premium quality and precise selection of the components are the characteristic features of the Titanium Grade. Fibrain optical components are specifically designed and based on connectors, which comply with IEC/ PN-EN 61754 and IEC/PN –EN 61755 requirements. Patchcords and pigtails of Titanium Grade are available in singlemode option with various type of connectors, cables and optical fibers. Fully automated preparation and polishing process ensure the highest quality and reliability. Therefore, detailed selection of the manufacturing components ensures the highest quality of the final component.

Patchcords and pigtails of Titanium Grade are available 3 different designs of boots, which protect a bend radius of the optical fibers. Apart from standard boots there are mini and flexi-angles available. The boot in the mini option limits the total length of a connector and boot, whereas the flexi-angle boot is designed to bend in a 0-90° angle range. Available options of the boots are given in the table below. There is no possibility to mix various type of boots on a patchcord- as from the both sides a patchcord is terminated with the same type of boots.

Series	Conn	ector	Poot tuno	ot tuno Longth		Fiber	Cable	Colo	Color	
Series	A	В	Boot type	Length	Cable	riber	diameter	COIOI		
T-Tita- nium	SC	SC	S-Standard	001.0	SX patchcord simplex	A SMF G.652D	09 0.9 mm	OR*		
	SCA	SCA	M-Mini		DX patchcord duplex	B SMF G655	16 1.6 mm	Υ*		
	LC	LC	F-Flex- angled		P9 pigtail 900 µm	C SMF G656	18 1.8 mm	GR		
	LCA	LCA			PS pigtail simplex cable	D SMF G657A1	24 2.4 mm	GY		
	FC	FC			PD pigtail duplex cable	E SMF G657A2	28 2.8 mm	BL		
	FCA	FCA				F SMF G657B2		BK		
	E2	E2				G SMF 657B3		۷		
	E2A	E2A						R		
		XX						W		
								AQ		
								BR		
								Р		

*Standard colors of a tube for 1.6-2.8 mm cables, other colors available on customer's request. The rest of colors concern a 0.9 mm tube.

T-SCA-SCA-S-002.0-SX-D-28-Y Fibrain Titanium Grade Patchcord, with SC APC connectors at both side, simplex, 2m length, G.657A1, 2.8 mm cable diameter, yellow coat.





H Feature

- \rightarrow Comply with IEC, TIA/EIA requirements
- → High quality and repeatability of the transmission parameters,
- → Connectors are constructed from high quality plastic, resistant to corrosion and high temperatures with flammability index UL94-V0 or the high quality metal resistant to corrosion,
- \rightarrow Good value for money
- \rightarrow High quality ceramic ferrules,
- → Low attenuation and high reflectan
- → Wide range of available connectors and optica fibers.

>_ Applications

- → Telecommunication networks,
- \rightarrow Local area network (LAN).
- → FTTx, FTTD, FTTB, FTTH networks,
- \rightarrow CATV solutions,
- \rightarrow CWDM networks,
- → Low voltage networks,
- → Measuring devices.

Technical specifications

Parameter	SM PC Connectors	SM APC Connectors
Insertion Loss IL _{MAX} against MASTER Acc. IEC 61300-3-4	≤ 0.12 dB	≤ 0.15 dB
Insertion Loss IL _{TYP} against MASTER Acc. IEC 61300-3-4	≤ 0.10 dB	≤ 0.12 dB
Return Loss Acc. IEC 61300-3-6	≥ 55 dB	≥ 65 dB


TITANIUM GRADE PATCHCORDS & PIGTAILS

Available boots

	Boot type**						
Parameter	Standard boots 0.9/2.0/3.0 mm	Mini boots 0.9/2.0/3.0 mm	Flex-Angled boots 2.0/3.0 mm				
SC PC	\odot	\odot	\odot				
SC APC	\odot	\odot	\odot				
LC PC	\odot	\odot	\odot				
LC APC	\odot	\odot	\odot				
FC PC	\odot	\odot	-				
FC APC	\odot	\odot	-				
ST PC	\odot	\odot	-				
E2000 PC	\odot	-	-				
E2000 APC	\odot	-	-				
DIN	\odot	-	-				
MU	\odot	-	-				

** There is no possibility to mix various type of boots on a patchcord- as from the both sides a patchcord is terminated with the same type of boots.

Available boots types



Available connectors for Titanium Grade patchcords and pigtails:

- \rightarrow SC PC/APC,
- \rightarrow FC PC/APC,
- → E2000 PC/APC
- \rightarrow LC PC/APC,

Available fibers

- → G652
- → G655
- → G657A
- → G657E

Detailed interferometric reports containing ferrule end face geometry parameters can be obtained by customer on request.

+++ Features

- → Comply with IEC, TIA/EIA requirements,
- → High quality and repeatability of the transmission parameters,
- → Connectors are constructed from high quality plastics, resistant to corrosion and high temperatures with flammability index UL94-V0 or the high quality metal resistant to corrosion,
- \rightarrow Good value for money,
- \rightarrow High quality ceramic ferrules,
- → Low attenuation and high reflecta
- Wide range of available connectors and optical fibers.

> Applications

- \rightarrow Telecommunication networks,
- → Local area network (LAN
- → FTTx, FTTD, FTTB, FTTH networks,
- \rightarrow CATV solutions,
- → CWDM networks
- → Low voltage networks,
- → Measuring devices.

Technical specifications

Parameter	SM PC Connectors	SM APC Connectors
Insertion Loss IL _{MAX} against MASTER Acc. IEC 61300-3-4	≤ 0.12 dB	≤ 0.15 dB
Insertion Loss IL _{TYP} against MASTER Acc. IEC 61300-3-4	≤ 0.10 dB	≤ 0.12 dB
Return Loss Acc. IEC 61300-3-6	≥ 55 dB	≥ 65 dB



MASTER CLASS PATCHCORDS


Master Class fiber optic patchcords are specifically designed to measure and test telecommunication networks and optical elements. The Master Patchcord is equipped with the highest quality master connector of tightly controlled concentricity and bore angle as well as the end face geometric parameters, which determine very low Insertion Loss and high connection repeatability.

Optical measurements, in accordance with PN-EN 61280-4-2/-4-1, PN-ISO/IEC 14763-3, ITU-T G.650.3 require the use of the Master Class patchcord. Patchcords can be terminated with two connectors of Master Class or a mixed option: a connector of the Master Class - a standard connector, polished of the Gold Grade. Fibrain Master Class of fiber optic connectors can be characterized by very low Insertion Loss and increased control of the ferrule's and face geometry. The control over the end face geometry after polishing process of a fiber optic termination provides the following benefits: guarantees optical performance, minimizes IL, and minimizes back reflection.

Series	Conne	ctor A	Conne	ctor B	Length			Diameter	Colo	
Jenes	Class	Туре	Class	Туре	[m]	Cable	Fiber Diameter		COIC	
MP	M Master	SC	M Master*	SC	001.0	SX patchcord simplex	A SMF G.652D	18 1.8mm	Ŷ	
		SCA	G Gold	SCA			D G657A1			
		LC		LC						
		LCA		LCA						
		FC		FC						
		FCA		FCA						
				E2						
				E2A						
				ST						
				MU						
				DIN						

* Master Connectors in accordance with the table of availability

MP-MSCA-MSCA-002.0-SX-A-18-Y Fibrain Master Class Patchcord, with SC APC Master class Connectors at both side, simplex, 2m length, G.652D, cable diameter 1.8mm, yellow coat.



+++ Feature

- \rightarrow Comply with IEC, TIA/EIA requirements,
- → High quality and repeatability of the transmission parameters,
- → High quality ceramic ferrules with tightly controlled concentricity and bore angle,
- → Very low IL value, $IL_{TVP} \leq 0.05 \text{ dB}$,
- → Connectors are constructed from high quality plastic, resistant to corrosion and high temperatures with UL94-V0 flammability index.

>_ Applications

- → Measurements concerning telecommunication networks,
- \rightarrow Testing optical devices,
- → Measuring equipment,
- \rightarrow CWDM networks
- \rightarrow Local area network (
- → FTTx, FTTD, FTTB, FTTH networks,
- \rightarrow CATV solutions.

Technical specifications

Parameter	SM PC Connectors	SM APC Connectors
Insertion Loss _{Max} Acc. IEC 61300-3-34	≤ 0.10 dB	≤ 0.10 dB
Insertion Loss _{97%} Acc. IEC 61300-3-34	≤ 0.07 dB	≤ 0.07 dB
Insertion Loss _{MEAN} Acc. IEC 61300-3-34	≤ 0.05 dB	≤ 0.05 dB
Return Loss Acc. IEC 61300-3-6	≥ 55 dB	≥ 65 dB

Master Connector End Face Geometry

Parameter	SM PC Connectors	SM APC Connectors
Concentricity	≤ 0.30 µm	≤ 0.30 µm
Bore angle	≤ 0.20 degree	≤ 0.20 degree
Apex Offset (AO)	≤ 30 µm	≤ 30 µm
Radius of Curvature (ROC)	10 ≤ ROC ≤ 20 mm @ SC 7 ≤ ROC ≤ 25 mm @ LC	7 ≤ ROC ≤ 12 mm
Fiber Height (FH)	-30.0 ≤ FH ≤ +30.0 nm	$-30.0 \le FH \le +30.0$ nm
Angle (AN)	-	7.7 ≤ AN ≤8.3 degree

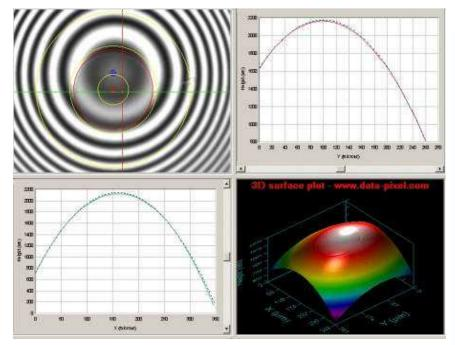


MASTER CLASS PATCHCORDS & PIGTAILS

Available connectors

Connector type	Master Class	Gold Grade
SC PC	\odot	\odot
SC APC	\odot	\odot
LC PC	\odot	\odot
LC APC	\odot	\odot
FC PC	\odot	\odot
FC APC	\odot	\odot
ST PC	-	\odot
E2000 PC	-	\odot
E2000 APC	-	\odot
DIN	-	\odot
MU	-	\odot

Detailed reports containing test results with individual measurements of Insertion Loss (IL) and Return Loss (RL) as well as end face geometry are attached with Master Class Patchcords.



+++ Feature

- → Comply with IEC, TIA/EIA requiremen
- High quality and repeatability of the transmission parameters,
- High quality ceramic ferrules with tightly controlled concentricity and bore angle,
- → Very low IL value, $IL_{TVP} \leq 0.05 \text{ dB}$,
- → Connectors are constructed from high quality plastic, resistant to corrosion and high temperatures with UL94-V0 flammability index.

>_ Applications

- Measurements concerning telecommunication networks,
- → Testing optical devices,
- → Measuring equipment,
- → CWDM networks
- → Local area network (LAN)
- → FTTx, FTTD, FTTB, FTTH networks,
- → CATV solution

Technical specifications

Parameter	SM PC Connectors	SM APC Connectors
Insertion Loss _{MAX} Acc. IEC 61300-3-34	≤ 0.10 dB	≤ 0.10 dB
Insertion Loss _{97%} Acc. IEC 61300-3-34	≤ 0.07 dB	≤ 0.07 dB
Insertion Loss _{MEAN} Acc. IEC 61300-3-34	≤ 0.05 dB	≤ 0.05 dB
Return Loss Acc. IEC 61300-3-6	≥ 55 dB	≥ 65 dB

Master Connector End Face Geometry

Parameter	SM PC Connectors	SM APC Connectors
Concentricity	≤ 0.30 µm	≤ 0.30 µm
Bore angle	≤ 0.20 degree	≤ 0.20 degree
Apex Offset (AO)	≤ 30 µm	≤ 30 µm
Radius of Curvature (ROC)	10 ≤ ROC ≤ 20 mm @ SC	7 ≤ ROC ≤ 12 mm
	7 ≤ ROC ≤ 25 mm @ LC	
Fiber Height (FH)	-30.0 ≤ FH ≤ +30.0 nm	-30.0 ≤ FH ≤ +30.0 nm
Angle (AN)	-	7.7 ≤ AN ≤8.3 degree