


EN: This Datasheet is presented by the manufacturer.

Please visit our website for pricing and availability at www.hestore.hu.



PDM: Rev:A

STATUS: Released

В

C

CAT. NO. & DIMENSIONS

NO. OF	045 110	DII	MENSIO	NS (NC	TE2)
CONTACTS (n)	CAT. NO.	A ± 0.2	B ± 0.2	C ± 0.1	D ± 0.1
4	SFV 4R-3/4STBHLF	7.5	5.9	1.5	1.6
5	SFV 5R-3/4STBHLF	8.0	6.4	2.0	2.1
6	SFV 6R-3/4STBHLF	8.5	6.9	2.5	2.6
7	SFV 7R-3/4STBHLF	9.0	7.4	3.0	3.1
8	SFV 8R-3/4STBHLF	9.5	7.9	3.5	3.6
9	SFV 9R-3/4STBHLF	10.0	8.4	4.0	4.1
10	SFV10R-3/4STBHLF	10.5	8.9	4.5	4.6
11	SFV11R-3/4STBHLF	11.0	9.4	5.0	5.1
12	SFV12R-3/4STBHLF	11.5	9.9	5.5	5.6
13	SFV13R-3/4STBHLF	12.0	10.4	6.0	6.1
14	SFV14R-3/4STBHLF	12.5	10.9	6.5	6.6
15	SFV15R-3/4STBHLF	13.0	11.4	7.0	7.1
16	SFV16R-3/4STBHLF	13.5	11.9	7.5	7.6
17	SFV17R-3/4STBHLF	14.0	12.4	8.0	8.1
18	SFV18R-3/4STBHLF	14.5	12.9	8.5	8.6
19	SFV19R-3/4STBHLF	15.0	13.4	9.0	9.1
20	SFV20R-3/4STBHLF	15.5	13.9	9.5	9.6
21	SFV21R-3/4STBHLF	16.0	14.4	10.0	10.1
22	SFV22R-3/4STBHLF	16.5	14.9	10.5	10.6
23	SFV23R-3/4STBHLF	17.0	15.4	11.0	11.1
24	SFV24R-3/4STBHLF	17.5	15.9	11.5	11.6
25	SFV25R-3/4STBHLF	18.0	16.4	12.0	12.1
26	SFV26R-3/4STBHLF	18.5	16.9	12.5	12.6
27	SFV27R-3/4STBHLF	19.0	17.4	13.0	13.1
28	SFV28R-3/4STBHLF	19.5	17.9	13.5	13.6
29	SFV29R-3/4STBHLF	20.0	18.4	14.0	14.1
30	SFV30R-3/4STBHLF	20.5	18.9	14.5	14.6
31	SFV31R-3/4STBHLF	21.0	19.4	15.0	15.1
32	SFV32R-3/4STBHLF	21.5	19.9	15.5	15.6
33	SFV33R-3/4STBHLF	22.0	20.4	16.0	16.1
34	SFV34R-3/4STBHLF	22.5	20.9	16.5	16.6
35	SFV35R-3/4STBHLF	23.0	21.4	17.0	17.1

CAT. NO. SFV (n) R = 3 ST B = HLFSERIES NAME NO. OF CONTACTS RIGHT ANGLE TYPE FOR FPC, WITH CABLE LOCK MECHANISM CONTACT DIRECTION 3: LOWER CONTACT TYPE 4: UPPER CONTACT TYPE FOR AUTOMATIC MOUNTING (SMT)PLATING VARIATION PACKAGE STYLE HALOGEN AND LEAD FREE -

NOTES

- 1. THIS PRODUCT IS THE CONNECTOR USED FOR FPC AND COPES WITH AUTOMATIC MOUNTING (SMT).
- 2. SEE PART DRAWINGS FOR DIMENSIONS A~D.
- 3. THIS PRODUCT IS THE CONNECTOR WITH CABLE LOCK MECHANISM.

mat	ʻl. code			surfe ISO 1		. /	tole ISI)	project	ion	prod	uct fo	ımily		58	BEF	C	ODE JP
Ltr	ecn no	dr	date	toler	ance	es unla other		speci	fied		\exists	title							
A				—angle	s	.inear				mm		CC	AT. NO	T SPA	ACING	CON	INECT	OR	
										scale	\propto	(Cc	ıt. No	. : SI	-71	R-3/	4STE	}	HLF)
				dr	.کر	With a	/n	2011-	- J 14	والمراجعة المراجعة	. B.	dwg	ΠO		s	heet	2 of	8	size
				engr	,S'-	Willey/	1 pm	2011	-1-14	FC				101	169	54			
				chr	4	XIM	edu	2011-	-1-Ky					101	100	0 1			A4
				appd	All			Tan	4/11	•		type	Prod	duct	Custo	mer	Draw	ing	<u></u>
she	et <u>re</u>	/ision							,									٨	Rev.
inde	x sh	eet																	Α

PDM: Rev:A

form: A4

STATUS: Released

Printed: Feb 08, 2011

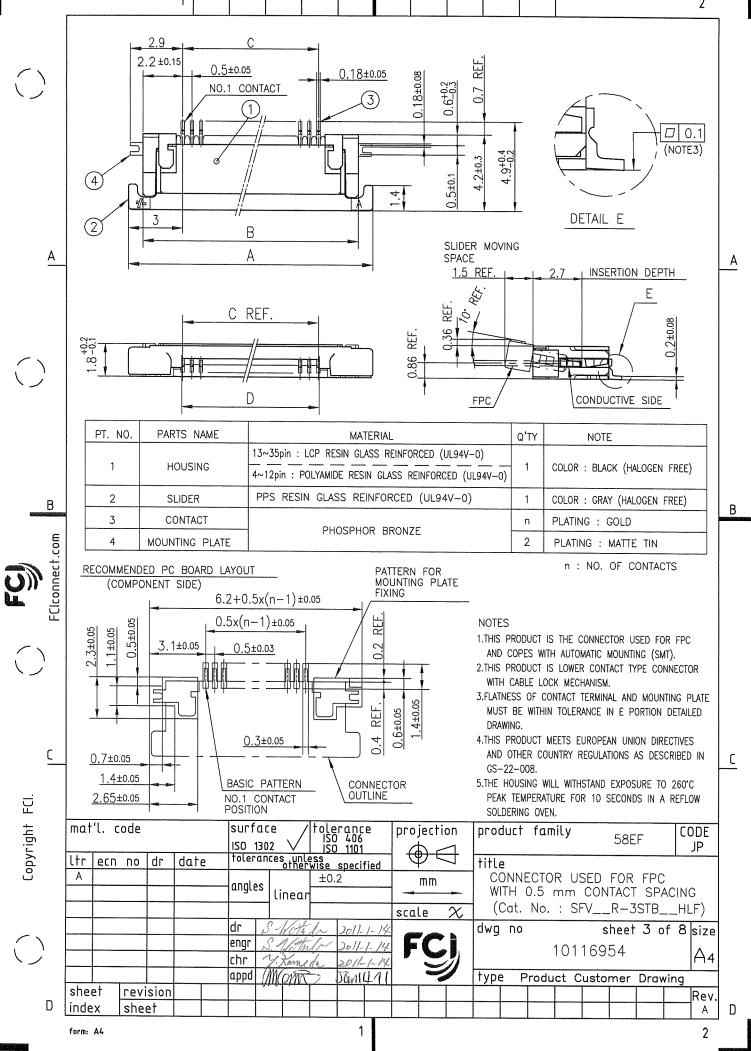
Copyright FCI.

C

Α

В

D



PDM: Rev:A STATUS: Released Printed: Fe

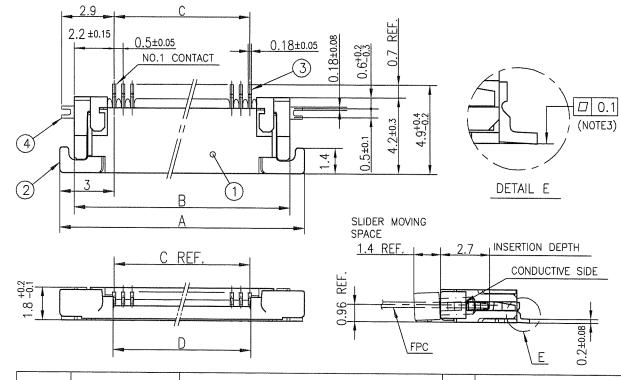


В

C

D

CODE



PT. NO.	PARTS NAME	MATERIAL	Q'TY	NOTE
1	HOUSING	13~35pin : LCP RESIN GLASS REINFORCED (UL94V-0) 4~12pin : POLYAMIDE RESIN GLASS REINFORCED (UL94V-0)	1	COLOR : BLACK (HALOGEN FREE)
2	SLIDER	PPS RESIN GLASS REINFORCED (UL94V-0)	1	COLOR : GRAY (HALOGEN FREE)
3	CONTACT	PHOSPHOR BRONZE	n	PLATING : GOLD WITH NI DAM
4	MOUNTING PLATE	FRUSFRUK BRUNZE	2	PLATING : MATTE TIN

n: NO. OF CONTACTS RECOMMENDED PC BOARD LAYOUT PATTERN FOR MOUNTING PLATE (COMPONENT SIDE) FIXING $6.2+0.5x(n-1)\pm0.05$ 0.5 ± 0.05 $0.5x(n-1)\pm0.05$ 핖 **NOTES** 3±0.05 .1±0.05 1.THIS PRODUCT IS THE CONNECTOR USED FOR FPC 3.1±0.05 0.5±0.03 AND COPES WITH AUTOMATIC MOUNTING (SMT). 2.THIS PRODUCT IS UPPER CONTACT TYPE CONNECTOR WITH CABLE LOCK MECHANISM. 3.FLATNESS OF CONTACT TERMINAL AND MOUNTING PLATE REF. 6±0.05 MUST BE WITHIN TOLERANCE IN E PORTION DETAILED DRAWING. 0.4 0.3 ± 0.05 4.THIS PRODUCT MEETS EUROPEAN UNION DIRECTIVES 0.7 ± 0.05 AND OTHER COUNTRY REGULATIONS AS DESCRIBED IN GS-22-008. 1.4±0.05 BASIC PATTERN CONNECTOR 5.THE HOUSING WILL WITHSTAND EXPOSURE TO 260°C NO.1 CONTACT POSITION OUTLINE 2.65±0.05 PEAK TEMPERATURE FOR 10 SECONDS IN A REFLOW SOLDERING OVEN. mat'l. code surface tolerance ISO 406 ISO 1101 projection product family 58EF ISO 1302

JΡ tolerances unless otherwise specified ltr dr date ecn no title CONNECTOR USED FOR FPC WITH 0.5 mm CONTACT SPACING ±0.2 mmangles linear (Cat. No. : SFV__R-4STB__HLF) scale sheet 4 of 8 size dr dwa no engr 10116954 Α4 chr 2011-Xamena Man Product Customer Drawing appd Dan 14/11 type sheet revision Rev index sheet Α

PDM: Rev:A

form: A4

Α

В

 C

Copyright FCI

 \bigcirc

D

STATUS: Released

В

C

CAT. NO. & DIMENSIONS

NO. OF		DIMENS	SIONS (NO	TE3)
CONTACTS (n)	CAT. NO.	F ± 5	G ± 0.3	H ± 0.1
4	SFV 4R-3/4STBE1HLF	20.4	16	
5	SFV 5 R-3/4STBE1HLF	20.4	16	
6	SFV 6 R-3/4STBE1HLF	20.4	16	
7	SFV 7 R-3/4STBE1HLF	28.4	24	
8	SFV 8 R-3/4STBE1HLF	28.4	24	
9	SFV 9 R-3/4STBE1HLF	28.4	24	
10	SFV10R-3/4STBE1HLF	28.4	24	
11	SFV11R-3/4STBE1HLF	28.4	24	
12	SFV12R-3/4STBE1HLF	28.4	24	
13	SFV13R-3/4STBE1HLF	28.4	24	
14	SFV14R-3/4STBE1HLF	28.4	24	
15	SFV15R-3/4STBE1HLF	28.4	24	
16	SFV16R-3/4STBE1HLF	28.4	24	
17	SFV17R-3/4STBE1HLF	28.4	24	
18	SFV18R-3/4STBE1HLF	28.4	24	
19	SFV19R-3/4STBE1HLF	28.4	24	
20	SFV20R-3/4STBE1HLF	28.4	24	
21	SFV21R-3/4STBE1HLF	28.4	24	
22	SFV22R-3/4STBE1HLF	28.4	24	
23	SFV23R-3/4STBE1HLF	36.4	32	28.4
24	SFV24R-3/4STBE1HLF	36.4	32	28.4
25	SFV25R-3/4STBE1HLF	36.4	32	28.4
26	SFV26R-3/4STBE1HLF	36.4	32	28.4
27	SFV27R-3/4STBE1HLF	36.4	32	28.4
28	SFV28R-3/4STBE1HLF	36.4	32	28.4
29	SFV29R-3/4STBE1HLF	36.4	32	28.4
30	SFV30R-3/4STBE1HLF	36.4	32	28.4
31	SFV31R-3/4STBE1HLF	48.4	44	40.4
32	SFV32R-3/4STBE1HLF	48.4	44	40.4
33	SFV33R-3/4STBE1HLF	48.4	44	40.4
34	SFV34R-3/4STBE1HLF	48.4	44	40.4
35	SFV35R-3/4STBE1HLF	48.4	44	40.4

CAT. NO. SFV (n) R = 3 ST B = 1 HLF SERIES NAME NO. OF CONTACTS RIGHT ANGLE TYPE FOR FPC, WITH CABLE LOCK MECHANISM CONTACT DIRECTION 3: LOWER CONTACT TYPE 4: UPPER CONTACT TYPE FOR AUTOMATIC MOUNTING (SMT) PLATING VARIATION PACKAGE STYLE HALOGEN FREE AND LEAD FREE

NOTES

- 1. THIS PRODUCT IS THE CONNECTOR USED FOR FPC AND COPES WITH AUTOMATIC MOUNTING (SMT).
- 2. THIS CATALOG NO. INDICATES PLASTIC TAPE PACKAGED
- 3. SEE PART DRAWINGS FOR DIMENSIONS F~H.
- 4. THIS PRODUCT IS THE CONNECTOR WITH CABLE LOCK MECHANISM.

mat	'l. c	ode			surfa ISO 13	. /		Ince ∙06 101	projecti	ion 	prod	luct	fami	lу		588	EF .		DDE JP
ltr	ecn	ΠO	dr	date	tolerai	rces unle	ess Wise sp	ecified	() (7	title	2							
Α					—angles	1			mm		1 0.5	NO. TA	ONTACT	SPA(CING C	:ONNF(CTOR		,
									scale	\propto		at. N	lo. :	SFV ——					
					dr ,	5. W. Gr.	1 20	11-1-14		. Ba	dwg	ΠO			sl	heet	5 o	f 8	size
					engr ,	3. M/M	1 m Je	11-1-14	FC					10	1160	954			_
					chr /	Y. Xdane d	in so	11-1-14						10	110,	334			Α
					appd /	Mam	$\supset J_{\ell}$	m14/11	4		type	Pr	oduc	t Cı	ustor	ner	Draw	inq	
she	et	revi	sion									T							Rev
inde	X	she	et																A

form: A4

PDM: Rev:A

STATUS: Released

Printed: Feb 08, 2011

Copyright FCI.

C

Α

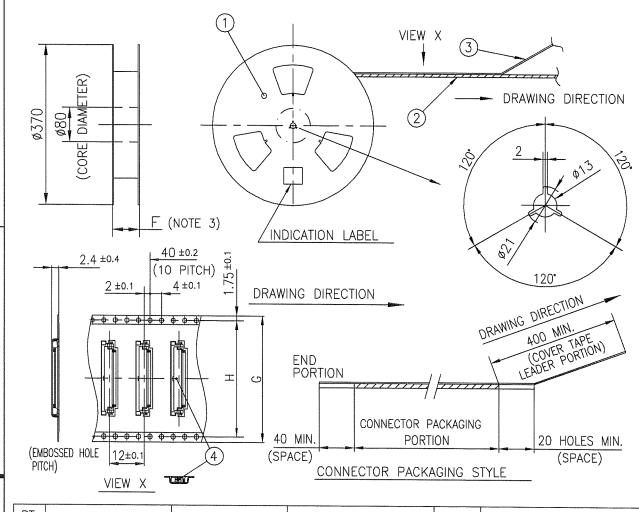
В

D



В

C





В

C

Copyright FCI.

 \bigcirc

Α

PT. NO.	PARTS NAME	CAT. NO.	MATERIAL	Q'TY	NOTE
1	REEL		CARDBOARD	1	COLOR : WHITE
2	PLASTIC (EMBOSS) TAPE	400000000000000000000000000000000000000	A-PET		COLOR : TRANSPARENCY
3	COVER		POLYESTER		COLO : TRANSPARENCY
4	CONNECTOR	SFVR-3STBHLF	SEE ATTACHED DWG.	3000	LOWER CONTACT TYPE WITH CABLE LOCK MECHANISM
	NO. 1 2 3	NO. PARTS NAME 1 REEL 2 PLASTIC (EMBOSS) TAPE 3 COVER	NO. PARIS NAME CAT. NO. 1 REEL ——— 2 PLASTIC (EMBDSS) TAPE 3 COVER ———	NO. PARTS NAME CAT. NO. MATERIAL 1 REEL — CARDBOARD 2 PLASTIC (EMBUSS) — A-PET 3 COVER — POLYESTER	NO. PARIS NAME CAT. NO. MATERIAL Q'TY 1 REEL — CARDBOARD 1 2 PLASTIC (EMBUSS) — A-PET — 3 COVER — POLYESTER —

- NOTES

 1. THIS IS PLASTIC TAPE PACKAGED CONNECTOR USED FOR FPC AND COPES WITH AUTOMATIC MOUNTING (SMT).
 - 2. SEE JIS C 0806 (PACKING OF ELECTRONIC COMPONENTS ON CONTINUOUS TAPES (SURFACE MOUNTING DEVICES)) FOR SHAPE AND DIMENSIONS OF PLASTIC (EMBOSS) TAPE AND REEL.
 - 3. F DIMENSION IS PORTION OF THE CORE.

mat	ʻl. cod	de		surfa ISO 131	02 🗸	ISC	1101		project	ion 1	product family 58EF						CODE	=
<u>ltr</u>	ecn r	no dr	date	tolerar	nces unt other	ess Wise	specifi	ed	(title					······································		
A				_angles	linear	±5	•	<i>-</i>	mm		0.5 m	ım (T SPA	CING	CONN		
				±5°					scale	\propto	((Cat.	No.	SFV	R-	-3STB	E1HLF)
				dr ,	5.46tr	l-	2011-1	-14	466	la. Ba	dwg r	٥٥		9	sheet	6 of	8 siz	ze
				engr 🌲	S. Weth	lu	2011-1	-14	FC				10	1116	954			
				chr	Y. Tome	d.	2011-1	-14									A	4
				appd	Marz	D	Jan i	L'(l)	4		type	Pr	oduct	Custo	mer	Draw	ng	
she		evisior	1		V II.												Re	٧.
inde	x s	heet															A	.

form: A4

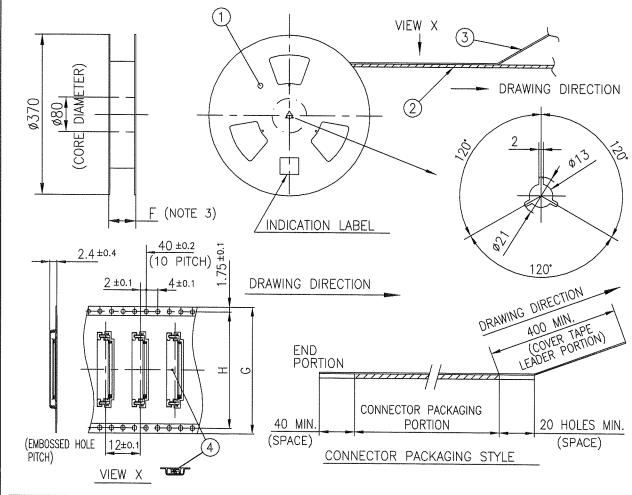
D

PDM: Rev:A STATUS: Released



В

C



Sw.

В

C

Copyright FCL

()

Α

PT. NO.	PARTS NAME	CAT. NO.	MATERIAL	Q'TY	NOTE
1	REEL		CARDBOARD	1	COLOR : WHITE
2	PLASTIC (EMBOSS) TAPE		A-PET		COLOR : TRANSPARENCY
3	COVER		POLYESTER		COLOR : TRANSPARENCY
4	CONNECTOR	SFVR-4STBHLF	SEE ATTACHED DWG.	3000	UPPER CONTACT TYPE WITH CABLE LOCK MECHANISM

NOTES

1

- 1. THIS IS PLASTIC TAPE PACKAGED CONNECTOR USED FOR FPC AND COPES WITH AUTOMATIC MOUNTING (SMT).
- 2. SEE JIS C 0806 (PACKING OF ELECTRONIC COMPONENTS ON CONTINUOUS TAPES (SURFACE MOUNTING DEVICES)) FOR SHAPE AND DIMENSIONS OF PLASTIC (EMBOSS) TAPE AND REEL.
- 3. F DIMENSION IS PORTION OF THE CORE.

mat	'l. c	ode			surfa ISO 13	02 🗸	ISO ISO	101 406 1101	project	ion 1	prod	duct	fami	ly		58E	F	CO	DE IP
ltr	ecn	по	dr	date	tolera	nces unle other	ss wise s	specified	(()		title	2							
A					angles		±5		mm			mm	ASTIC CONT.	ACT S	SPACI	NG (CONN		
					±5°				scale	\propto] ((Cat.	No.	: SI	-V	_R-4	I-STB	E1HL	.F)
					dr ,	S.M.M.	n	2011-1-14		in b	dwg	no			sh	eet	7 of	8 8	size
					engr ,	S. Wets	/~ .	2011-1-14	FC					101	169	54			Λ.
					chr f	Y. Ramo	de i	2011-1-14						101	, 00,	<i>-</i>		1	Α4
					appd	MYM) [Tan41	***		type	e P	roduc	t Cu	stor	ner [Draw	ng	
she		revi	sion			v												F	Rev.
inde	X	she	2†																Α

form: A4

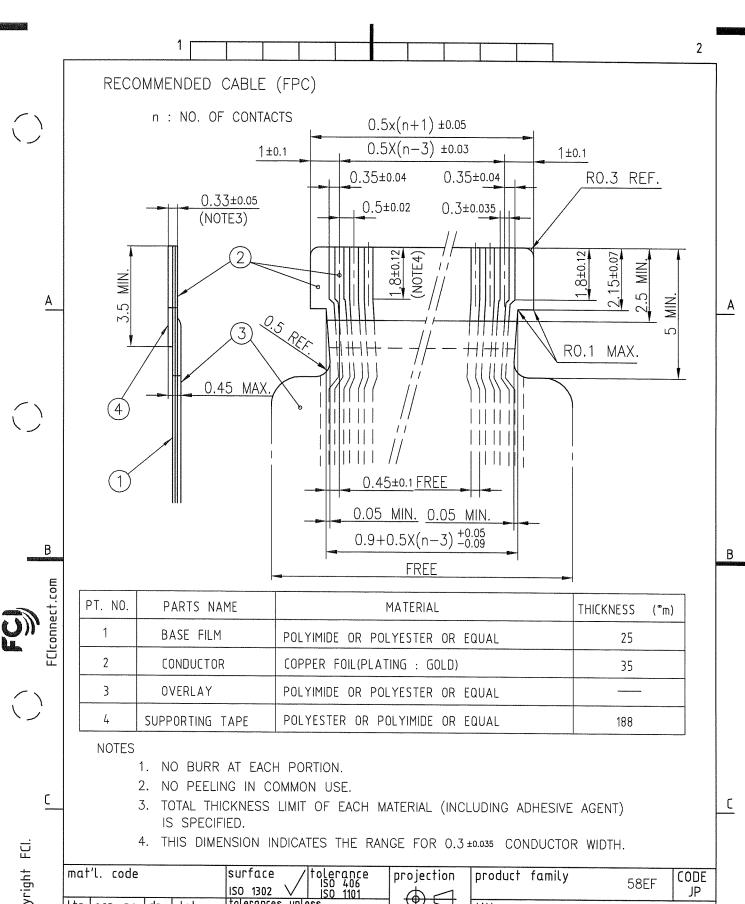
D

2

D

PDM: Rev:A STATUS: Released

eased Printed: Feb 08, 2011



mat	'l. c	ode			surfa ISO 13	. /		ince +06 101	projecti	on 1	produ	ct fan	nily		58	BEF	COD	
ltr	ecn	ΠO	dr	date	tolera	nces unli other	ess Wise sp	ecified	(() €	\supset	title				***************************************			
<u>A</u>					—angles				mm		/C a+	RECC						-\
					<u> </u>				scale	χ		. No.	. SFV					
					dr	<u>8: 470th</u>	We >	211-1-14		- Ba	dwg r	าด		sh	ieet	8 of	8 s	ize
					engr ,	S. WETT	W 2	2011-1-14	FC				101	169	54		/	٨
					chr	V. Hanc		011-1-14					101	100	O T		4	4
					appd	Mari	V J	m14/11	**************************************		type	Produ	ict C	uston	ner [Drawi	ing	
she	et	revi	sion							T						I		lev
inde	x:	she	et															A

form: A4

Copyright FCI.

D

PDM: Rev:A STATUS: Released