

EN: This Datasheet is presented by the manufacturer.

Please visit our website for pricing and availability at www.hestore.hu.



Addressable S Shape LED strip









Product Description

This is a flexible-addressable-cuttable-bendable led strip,

There are 60pcs LEDs in a meter and 3 LED in one set and it's only cuttable 3 leds (65mm length),

The width is 2.5mm on the conner (between 2 LED),





White color painting with a Arrow on each LED guide the direction of signal,

5mm width PCB,3M tape attached on backside of flex and it comes 1m per reel,

But you can connect as many as you can just make sure feed enough power to it,

We only provide this strip IP20 only



Product Datasheet

Product Number	S008060CA3SA1	S008060CA4SA1			
Light Source	SMD 5050 RGB	SMD 5050 RGBW			
Beam Angle	120°	120°			
LED Quantity	60 leds/m				
Emitting Color	RGB	RGBW			
Luminance(MCD/M)	R: 19200 G: 33600 B: 9120				
Control	SK6812				
Operating Voltage	DC5V				
Power (W)	10W/M (Max)	10W/M (Max)			
Size (mm)	L 5000* W 8				
IP	IP 20/IP 65				
Net Weight	0.045kg/roll	0.045kg/roll			
Operation Temperature	- 40 ~ 50 °C				

Application





Hotels ,restaurants, nights clubs, edge light

Recreational machines, playstation

Living rooms, coffee / wine bars, back lighting

TV, dancefloor background, shopping malls,

Strip IP Rate





Curve Lune

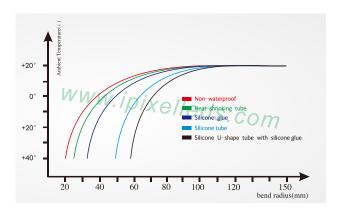
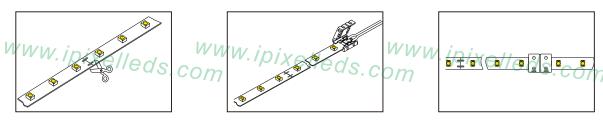


Diagram2: Bend Curve



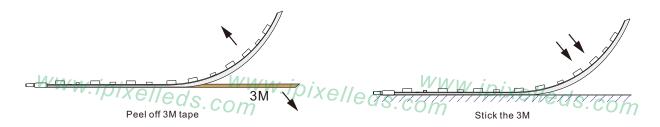
Installation



Cut in specific location

Put the PCB in the space between clip and connector, make the clips exactly aim at welding point

Close the cover of connector





Accessories (Excluded)



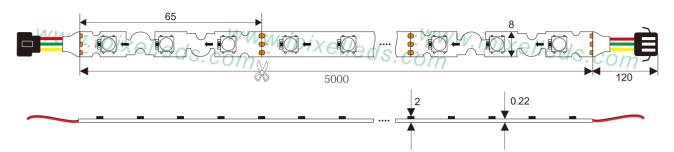
Screws

Silicone clip

End cap

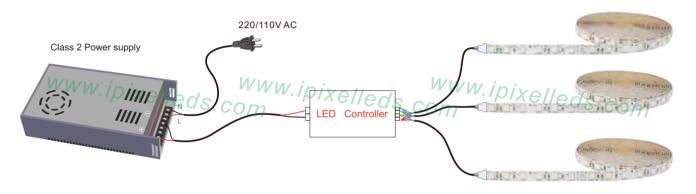
Outline Dimension

(unit:mm)



Connection

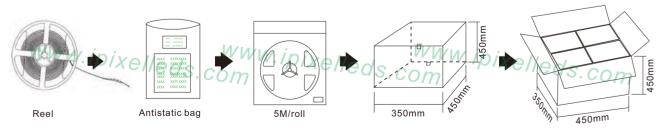
RGB LED strip light



NOTES

- 1. Please apply different IP rate products according to different environment conditions;
- 2.Only install with Class 2 power unit
- 3.Do not install it when power is on. Before powering on, please make sure the wiring is correct;
- 4. Avoiding damaging the circuit or other component on the strip;
- 5. Avoid dragging, do not over bending during installation;
- 6.In order to get the best lighting effect, please do not connect overlong;
- $7. Please \ do \ not \ stare \ at \ the \ light for \ along \ time \ when \ it \ is \ working \ to \ protect \ your \ eyes;$
- 8.Installation required by a qualified electrician
- $9. Supply\ cable-R/C\ (AVLV2/8),\ external\ use\ style,\ rated\ minimum\ 300\ V, 80\ ^{\circ}C,\ minimum\ 22\ AWG$

Product packaging



Product number	Standard length	Quantity / volume	outer carton size	Weight(kg)/reel
S004060DA3SA5(IP20)	1M	240 Reels	L450xW350xH450mm	0.13kg
/				/
/				/
/				/
/				/
/				/