


EN: This Datasheet is presented by the manufacturer.

Please visit our website for pricing and availability at www.hestore.hu.

# MINIATURE RELAY 1 POLE—1 A (FOR SIGNAL SWITCHING) SY SERIES

#### **■ FEATURES**

- Very small size and light weight
- UL, CSA recognized
- Conforms to FCC rules and regulations part 68
  - -Dielectric strength 1000 VAC between coil and contacts
  - -Surge strength 1500 V
- High sensitivity
- Wide ambient temperature range (-30°C to +90°C)
- Wide operating range
- DIL pitch terminals
- Plastic sealed type
- Dial-pulse relay available (10pps, 20pps)



#### **■ ORDERING INFORMATION**

[Example]	SY -	12	W	_	K
	(a)	(b)	(c)		(d)

(a)	Series Name	SY: SY Series
(b)	Nominal Voltage	Refer to the COIL DATA CHART
(c)	Contact	Nil: Single type W: Bifurcated type
(d)	Enclosure	K: Plastic sealed type

Note: For movable and stationary contact with gold overlay type, add suffix "-OH"

#### ■ SAFETY STANDARD AND FILE NUMBERS

UL478, 508 (File No. E45026)

C22.2 No. 14 (File No. LR35579)

Please request when the approval markings are required on the cover.

Nominal voltage	Contact rating			
1.5 to 24 VDC	0.5 A 1 A 0.15 A	120 VAC ———————————————————————————————————		

1

## **■ SPECIFICATIONS**

Item			SY-(	) -K (Single)	SY-( ) W - K (Bifurcated)	
Contact	Arrangement		1 form C (SPDT)			
	Material		Gold overlay silver alloy			
	Resistance (initial)		Maximum 100 mΩ (at 1 A 6 VDC)			
	Rating (res	istive)	0.5 A 120 VAC or 1 A 24 VDC			
	Maximum (	Carrying Current	2 A			
	Maximum S	Switching Power	60 AV, 24 W			
	Maximum Switching Voltage		120 VAC/60 VDC			
	Maximum Switching Current		1 A			
	Minimum Switching Load*1		1 mA 1 VD	С	0.1 mA 100 mVDC	
	Capacitance		Approximately 1.4 pF (between open contacts) Approximately 5.0 pF (between coil and contacts)			
Coil	Nominal Power (at 20°C)		0.15 to 0.175 W			
	Operate Power (at 20°C)		0.075 to 0.086 W			
	Operating Temperature		-30°C to +90°C (no frost)/18 V coil: +85°C, 24 V coil: +80°C			
Time Value	Operate (at nominal voltage)		Maximum 5 ms			
	Release (at nominal voltage)		Maximum 2 ms			
Insulation	Resistance		Minimum 1	,000 MΩ (at 500 VDC)	Minimum 1,000 MΩ (at 250 VDC)	
	Dielectric strength	between open contacts	400 VAC 1	minute	300 VAC 1 minute	
		between coil and contacts	1,000 VAC 1 minute			
	Surge Strength		1,500 V			
Life	Mechanical		5 × 10 <sup>6</sup> operations minimum			
	Electrical (at contact rating)		1 × 10 <sup>5</sup> ope	erations minimum	1 × 10 <sup>5</sup> operations minimum	
Other	Vibration	Misoperation	10 to 55 Hz (double amplitude of 1.5 mm)		5 mm)	
	Resistance	Endurance	10 to 55 Hz (double amplitude of 1.5 mm)		5 mm)	
	Shock	Misoperation	300 m/s <sup>2</sup> (11 ±1 ms)			
	Resistance	Endurance	1,000 m/s <sup>2</sup> (6 ±1 ms)			
	Weight		Approximately 1.7 g			

<sup>\*1</sup> Minimum switching loads mentioned above are reference values. Please perform the confirmation test with the actual load before production since reference values may vary according to switching frequencies, environmental conditions and expected reliability levels.

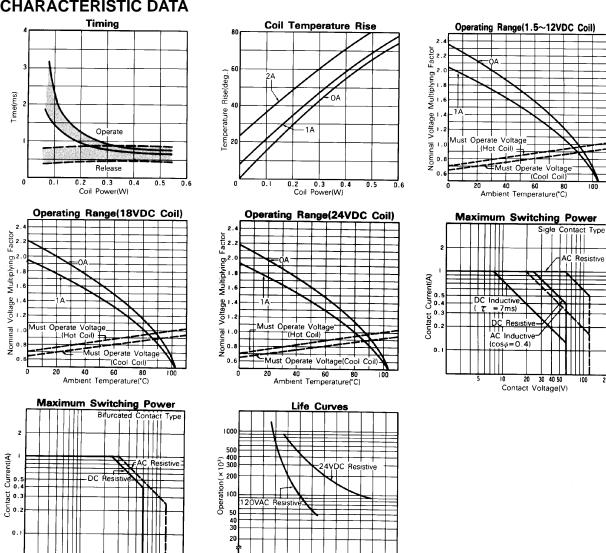
### **■ COIL DATA CHART**

MODEL		Nominal	Coil resistance (±10%)	Must operate	Must release	Nominal	
Single	Bifurcated	voltage	(±10%)	voltage	voltage	power	
SY-1.5-K	SY-1.5W-K	1.5 VDC	15 Ω	1.05 VDC	0.08 VDC	150 mW	
SY- 3-K	SY- 3 W-K	3 VDC	60 Ω	2.1 VDC	0.15 VDC	150 mW	
SY-4.5-K	SY-4.5W-K	4.5 VDC	135 Ω	3.2 VDC	0.23 VDC	150 mW	
SY- 5-K	SY- 5 W-K	5 VDC	167 Ω	3.5 VDC	0.25 VDC	150 mW	
SY- 6-K	SY- 6 W-K	6 VDC	240 Ω	4.2 VDC	0.3 VDC	150 mW	
SY- 9-K	SY- 9 W-K	9 VDC	540 Ω	6.3 VDC	0.45 VDC	150 mW	
SY-12 -K	SY-12 W-K	12 VDC	960 Ω	8.4 VDC	0.6 VDC	150 mW	
SY-18 -K	SY-18 W-K	18 VDC	1,940 Ω	12.6 VDC	0.9 VDC	170 mW	
SY-24 -K	SY-24 W-K	24 VDC	3,290 Ω	16.8 VDC	1.2 VDC	175 mW	

Note: All values in the table are measured at 20°C.

10 20 30 40 50 Contact Voltage(V)

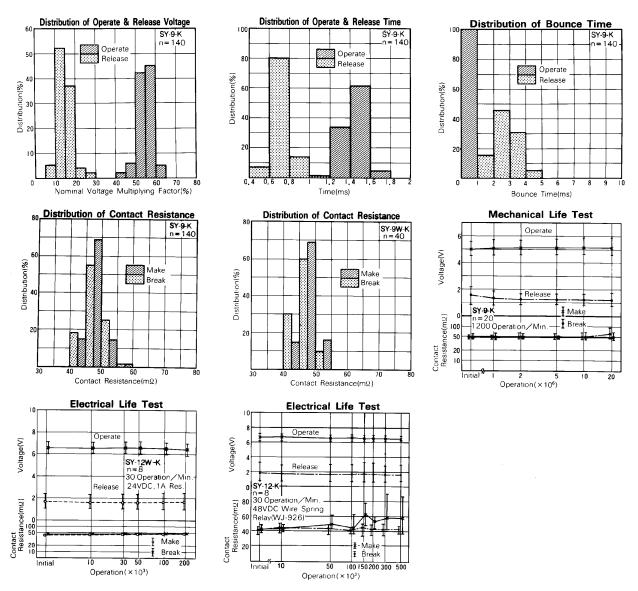
#### **■ CHARACTERISTIC DATA**



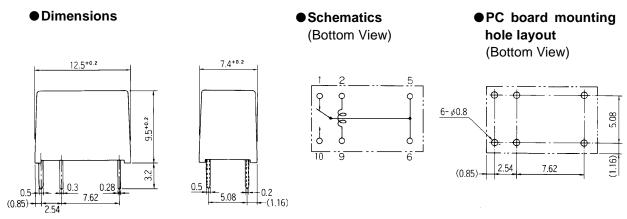
0.5 Contact Current(A)

# SY SERIES

#### **■ REFERENCE DATA**



#### **■ DIMENSIONS**



Unit: mm

# SY SERIES

Fujitsu Takamisawa International Headquarter Offices

www.fujitsu.takamisawa.com

Japan Fujitsu Takamisawa Component Limited Global Marketing and Sales Gotanda-Chuo Building 3-5, Higashigotanda 2-chome, Shinagawa-ku Tokyo 141, Japan Tel: (81-3) 5449-7010 Fax: (81-3) 5449-2626

#### North and South America

Fujitsu Takamisawa America, Inc. 250 E. Caribbean Drive Sunnyvale, CA 94089 U.S.A. Tel: (1-408) 745-4900 Fax: (1-408) 745-4970

**Europe** Fujitsu Takamisawa Europe B.V. Diamantlaan 25 2132 WV Hoofddorp Netherlands Tel: (31-23) 5560910 Fax: (31-23) 5560950

#### Asia Pacific

Fujitsu Takamisawa Asia Pacific Pte. Ltd. 102E Pasir Panjang Road #04-01 Citilink Warehouse Complex Singapore 118529 Tel: (65) 375-8560 Fax: (65) 273-3021