

#### **EN:** This Datasheet is presented by the manufacturer.

Please visit our website for pricing and availability at <u>www.hestore.hu</u>.



Snap-in Type TACT Switch<sup>™</sup> > SKHH Series > SKHHAKA010

# 6.0mm Square Type (Snap-in) SKHH Series

| <u>Dimensions</u> | <u>Mounting Hole Dimensions</u> | <u>Circuit Diagram</u> | <u>Packing Specifications</u> | | <u>Soldering Conditions</u> |



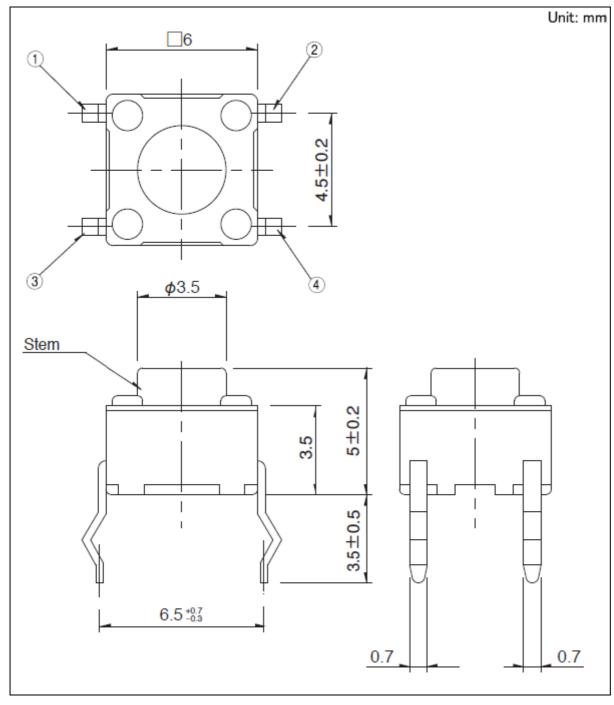
Inquiry

#### Top push type

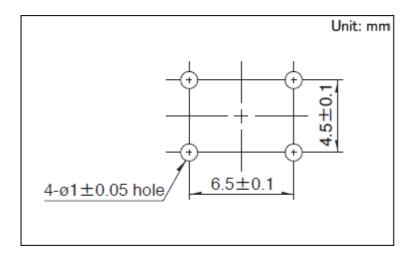
Туре	Snap-in
Operating force	0.98N
Operating direction	Top push
Travel	0.25mm
Operating life (5mA 5V DC)	1,000,000 cycles
Initial contact resistance	$100m\Omega$ max.
Stem color	Black

7.02.2020		SKHH Series - Basic information
Height	ł	n=5mm
Series type		Sharp feeling type
Operating tem range	perature	-40°C to +90°C
Rating (max.)		50mA 12V DC
Rating (min.)		10µA 1V DC
Electrical performance	Insulation resistance	$100 M\Omega$ min. 100V DC for 1min.
	Voltage proof	250V AC for 1 min.
Durability	Vibration	10 to 55 to 10Hz/min., the amplitude is 1.5mm for all the frequencies, in the 3 direction of X, Y and Z for 2 hours respectively
	Cold	$-40 \pm 2^{\circ}$ C for 96h
Environmental performance	Dry heat	90±2°C for 96h
	Damp heat	60±2°C, 90 to 95%RH for 96h
Minimum order unit (pcs.)		Japan 1,000
		Export 1,000

### Dimensions



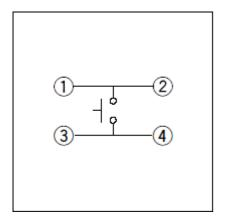
## **Mounting Hole Dimensions**



https://tech.alpsalpine.com/prod/e/html/tact/snapin/skhh/skhhaka010.html

Viewed from mounting face.

### **Circuit Diagram**



### **Packing Specifications**

#### Bulk

Number	1 case / Japan	10,000
Number of	1 case / export	
packages (pcs.)	packing	30,000

Export package measurements (mm)  $309 \times 476 \times 347$ 

### **Soldering Conditions**

### Conditions for Auto-dip

ltems	Condition
Flux built-up	Mounting surface should not be exposed to flux
Drobacting tomporature	Ambient temperature of the soldered surface of PC board.
Preheating temperature	້110°C max.
Preheating time	60s max.
Soldering temperature	260°C max.
Duration of immersion	5s max.
Number of soldering	2 times max.

### **Manual Soldering**

Soldering temperature360°C max.Duration of soldering3s max.Capacity of soldering iron60W max.

- 1. Do not washing the TACT Switch<sup>M</sup>.
- 2. Prevent flux penetration from the top side of the TACT switch<sup>™</sup>.
- 3. Switch terminals and a PC board should not be coated with flux prior to soldering.
- 4. The second soldering should be done after the switch returns to normal temperature.
- 5. Use the flux with a specific gravity of at least 0.81.

(EC-19s-8 by TAMURA Corporation, or their equivalents.)

### Notes are common to this series/models.

- 1. This site catalog shows only outline specifications. When using the products, please obtain formal specifications for supply.
- 2. Please use 1.6mm thick PC boards.
- 3. Please place purchase orders per minimum order unit (integer).
- 4. This products can be used in vehicles. Although these products are designed to perform over a wide operating temperature range, please ensure that you receive and read the formal delivery specifications before use.

### **Inquiries about Products**

Inquiry COPYRIGHT© 2020 ALPS ALPINE CO., LTD